

لمادة من مكتبة طلابنا ألم تحميل ملف المادة من مكتبة طلابنا ألم تحميل ملف الموقع الموق

www.tlabna.net

مكتبه طلابنا تقدم لكم كل مايحتاج المعلم والمعلمه والطلبه , الطبعات الجديده للكتب والحلول ونماذج الاختبارات والتحاضير وشـروحات الـدروس بصيغـة الـورد والبي دي اف وكذلك عروض البوربوينت.



ارة الحليم Ministry of Education

English Language Elementary Stage Fifth Elementary Grade Second Semester اللغة الإنجليزية المرحلة الابتدائية الصف الخامس الابتدائي الفصل الدراسي الثاني

KSA Edition



كتـاب الـطالـب و التمارين

STUDENT'S BOOK AND WORKBOOK



طبعة ۱٤٤٢ هـ 2020 Edition



Ministry of Education, 2017 King Fahd National Library Cataloging-in-Publication Data

Brewater, Simon

اللغة الانجليزية - المرحلة: 4 WE CAN Simon / الابتدائية - الصف الخامس الابتدائي - كتاب الطالب والتمارين Brewater,.- Riyadh, 2017

..p; ..cm

ISBN: 978-1-5268-1950-5

1-English language-Curricula I-Title 428.241 dc 1438/5492

L.D.no.1438/5492 ISBN: 978-1-5268-1950-5

مواد إثرائية وداعمة على "منصة عين"



IEN.EDU.SA

تواصل بمقترحاتك لتطوير الكتاب المحرسي



FB.T4EDU.COM







Yoko Matsuka and Glenn McDougall





•



We Can! Student's Book 4

Published by McGraw-Hill Education, 2 Penn Plaza, New York, NY 10121. Copyright © 2017 by McGraw-Hill Education. All rights reserved. No part of this publication may be reproduced or distributed in any form or by any means, or stored in a database or retrieval system, without the prior written consent of McGraw-Hill Education, including, but not limited to, in any network or other electronic storage or transmission, or broadcast for distance learning.

ISBN: 978-1-4470-9030-4

Series consultant: Mayumi Tabuchi

Project manager: Judy MacDonald **Development editor:** Steve Longworth

Editor: Anne Tseng

Production manager: Alfonso Reyes

Designer: Kate Vandestadt, Vandestadt Design

Design supervision: Peter Shaw

Exclusive rights by McGraw-Hill Education for manufacture and export. This book cannot be re-exported from the country to which it is sold by McGraw-Hill Education. This Regional Edition is not available outside Europe, the Middle East and Africa.

Photo Credits

SB: iii (tr) ©Tatweer Co. for Educational Services, 3 (I to r - t to b) ©Andrew Paul Deer/Shutterstock, 3 (I to r - t to b) ©Jan Stria/Shutterstock, 3 (I to r - t to b) ©Davesayit/Shutterstock, 3 (I to r - t to b) ©Davesayit/Shutterstock, 3 (I to r - t to b) ©Davesayit/Shutterstock, 3 (I to r - t to b) ©Davesayit/Shutterstock, 3 (I to r - t to b) ©Davesayit/Shutterstock, 3 (I to r - t to b) ©Davesayit/Shutterstock, 3 (I to r - t to b) ©Davesayit/Shutterstock, 3 (I to r - t to b) ©Davesayit/Shutterstock, 3 (I to r - t to b) ©Davesayit/Shutterstock, 3 (I to r - t to b) ©Davesayit/Shutterstock, 3 (I to r - t to b) ©Davesayit/Shutterstock, 3 (I to r - t to b) ©Davesayit/Shutterstock, 4 (I to r - t to b) ©Davesayit/Shutterstock, 4 (I to r - t to b) ©Davesayit/Shutterstock, 4 (I to r - t to b) ©Davesayit/Shutterstock, 4 (I to r - t to b) ©Davesayit/Shutterstock, 4 (I to r - t to b) ©Davesayit/Shutterstock, 4 (I to r - t to b) ©Davesayit/Shutterstock, 4 (I to r - t to b) ©Davesayit/Shutterstock, 4 (I to r - t to b) ©Davesayit/Shutterstock, 4 (I to r - t to b) ©Davesayit/Shutterstock, 4 (I to r - t to b) ©Davesayit/Shutterstock, 4 (I to r - t to b) ©Davesayit/Shutterstock, 4 (I to r - t to b) ©Davesayit/Shutterstock, 5 (I to r - t to b) ©Davesayit/Shutterstock, 5 (I to r - t to b) ©Davesayit/Shutterstock, 5 (I to r - t to b) ©Davesayit/Shutterstock, 5 (I to r - t to b) ©Davesayit/Shutterstock, 5 (I to r - t to b) ©Davesayit/Shutterstock, 5 (I to r - t to b) ©Davesayit/Shutterstock, 5 (I to r - t to b) ©Davesayit/Shutterstock, 5 (I to r - t to b) ©Davesayit/Shutterstock, 5 (I to r - t to b) ©Davesayit/Shutterstock, 5 (I to r - t to b) ©Davesayit/Shutterstock, 5 (I to r - t to b) ©Davesayit/Shutterstock, 5 (I to r - t to b) ©Davesayit/Shutterstock, 5 (I to r - t to b) ©Davesayit/Shutterstock, 5 (I to r - t to b) ©Davesayit/Shutterstock, 5 (I to r - t to b) ©Davesayit/Shutterstock, 5 (I to r - t to b) ©Davesayit/Shutterstock, 5 (I to r - t to b) ©Davesayit/Shutterstock, 5 (I to r - t to b) ©Davesayit/Shutterstock, 5 (I to

WB: 66 (I to r - t to b) ©Shawn Mahoney/Shawn Mahoney, 66 (I to r - t to b) ©Ondrej Prosicky/Shutterstock, 66 (I to r - t to b) ©Tetra Images/ Image Source, 66 (I to r - t to b) ©Stephen Mcsweeny/Shutterstock, 66 (I to r - t to b) ©Tetra Images/Image Source, 66 (I to r - t to b) ©Ondrej Prosicky/Shutterstock, 67 (I to r - t to b) ©Dmytro Gilitukha/Shutterstock, 67 (I to r - t to b) ©paula french/Shutterstock, 67 (I to r - t to b) ©Worraket/Shutterstock, 67 (I to r - t to b) ©Ronnie Howard/Shutterstock, 70 (I to r - t to b) ©Worraket/Shutterstock, 70 (I to r - t to b) ©Ronnie Howard/Shutterstock, 70 1 ©Serhii Brovko/Shutterstock, 70 2 ©David Carillet/Shutterstock, 70 3 @McGraw-Hill, 70 4 @Vibrant Image Studio/Shutterstock, 70 5 ©Pakhnyushchy/Shutterstock, 70 6 ©Tewin Kijthamrongworakul/Alamy Images, 70 4 ©bigjom jom/Shutterstock, 70 5 ©Tatweer Co. for Educational Services, 75 1 @Whitevector/Shutterstock, 75 2 ©Sony Herdiana/Shutterstock, 75 3 ©SaudiArabiaPhotography/Shutterstock, 75 4 @Alexander Kondratenko/Shutterstock, 75 5 ©iofoto/Shutterstock, 75 6 ©Tatweer Co. for Educational Services, 78 1 @Mikbiz/Shutterstock, 78 2 ©vkstudio/Alamy Stock Photo, 78 3 ©Hannu Liivaar/Alamy, 80 1 ©David Papazian/Shutterstock, 80 2 ©Photographee.eu/Shutterstock, 80 3 ©Peshkova/Shutterstock, 80 4 ©Photographee.eu/Shutterstock, 80 5 ©Interior Design/Shutterstock, 80 6 ©Africa Studio/Shutterstock, 80 7 ©JOAT/Shutterstock, 83 1 ©Photobac/Shutterstock, 83 2 @Miroslav Pesek/Shutterstock, 83 3 @Photographee.eu/Shutterstock, 80 4 ©Alexander Shutterstock, 80 5 ©Photographee.eu/Shutterstock, 90 2 ©Picsfive/Shutterstock, 90 3 ©McGraw-Hill, 90 4 ©Mark Steinmetz/McGraw-Hill Education, 90 5 ©ChameleonsEye/Shutterstock, 91 (tr) ©Koya979/Shutterstock, 91 (bl) ©Fernandodiass/Shutterstock, 101 5 ©tiny windmill/Shutterstock, 101 6 ©tiny win



www.mheducation.com







Contents



Student's Book			
Unit 1	Wild Animals	2	
Unit 2	From Here to There	10	
Unit 3	My House	18	
Unit 4	My Things	26	
















WC 04 COMBO TEXT SR 2020 indd 3



Unit 1 Wild Animals
















CD1 03





- act out the talks about wild animals.
- tell friends the names of six wild animals using the animal chart.





3



Unit 1



Rhythms and Listening



Chant and mime.



Animal Chant

I will catch a monkey, by the toes, by the toes.

I will catch a monkey, by the toes!

... a monkey, by the toes!

... an elephant, by the trunk!

... an elephant, by the trunk!

... a tiger, by the tail!

... a tiger, by the tail!

... a snake, by the head!

... a snake, by the head!

... a bear, by the nose!

... a bear, by the nose!

etrunk! ad! e!

Sounds and Letters



Listen, say, and match.



O

octopus





o_e

rose

rope

6

4

fox









- · chant the Animal chant.
- · play the What Animal Is This? Game with a partner.



GOAL 04

Advice Time

The early bird catches the worm.








Words in Action




Listen, point, and say.





1. Elephants ... are big. have trunks.



3. Crocodiles ... are scary. have big teeth.



5. Snakes ... are long. have no arms or legs.



Zebras ... are black and white. have stripes.



Chimpanzees ... are smart. have long arms.



6. Hippos ... are fat. have big mouths.

Practice the sentences in pairs.

One partner says the animal name. The other says one thing about it. Then switch.





Fun Time!

Animal Two Hints Game

Listen to two hints and say the animal's name.





I Can ...

- · say something about three wild animals.
- play the Animal Two Hints Game.





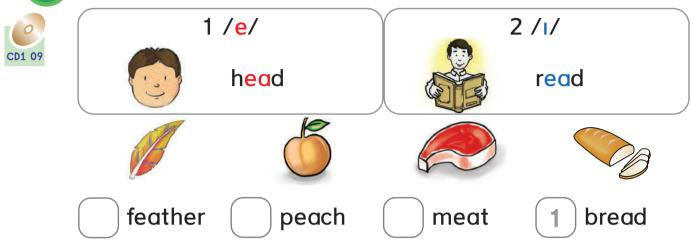
Now go to page 42

Unit 1

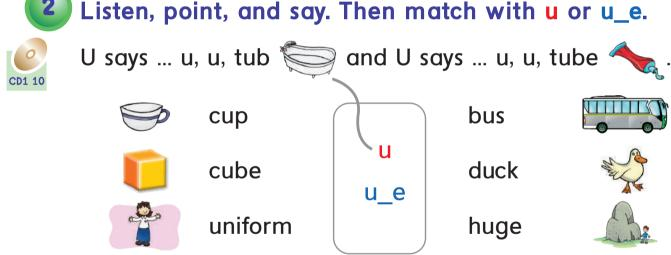
Phonics

Sounds and Letters

1 Listen, point, and say. Then read and number 1 or 2.



Listen, point, and say. Then match with u or u_e.



Listen, say, and match.



Read and number. Then listen and check.





arms



trunks



3 /IZ/



hippos



crocodiles



snakes



elephants



dresses



faces







Say and mime words in pairs. Use these letters.

o u ea 00 u e





o says hot ...



I Can ...

• listen, point, and match pictures, words, and letters.



• say, read, and write the sounds for ea, peach and ea, head; u, duck; u_e, cube; oo, book and oo, boot by myself.





Now go to page 43



Unit 2 From Here to There




- 2 Practice and act out the talks in pairs.
- 3 Listen, point, and say. Then write the missing letters.




station step stop
Walk straight two ___eps
and __op!







Close your eyes and try to follow.



I Can ...

- act out the talks about directions and going places with a partner.
- give directions to a partner, saying "Turn left.", "Turn right.", and "Walk straight."





Rhythms and Listening



Chant and do the actions.



When You See a Red Light



When you see a red light, red light, red light. When you see a red light, stop, stop, stop.

When you see a yellow light, yellow light, yellow light.



When you see a green light, green light, green light.
When you see a green light, go, go, go.



Sounds and Letters



Listen, say, and number. Then write the missing letters.



ship	









___eep



eese



___eep








Traffic Signal Game

CD1 19





- chant the When You See a Red Light chant. GOAL 11
- say if a traffic signal says to stop, wait, or go.







Now go to page 44

Unit 2 13



Words in Action



Listen, point, and say.











1. truck

2. bus

3. train







4. motorbike

5. car

6. bicycle







7. taxi

8. police car

9. ambulance



Practice the words in pairs. Then race your partner.

























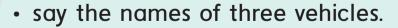














tell someone two sentences like "Take a bus." or "Take a taxi."





Now go to page 45

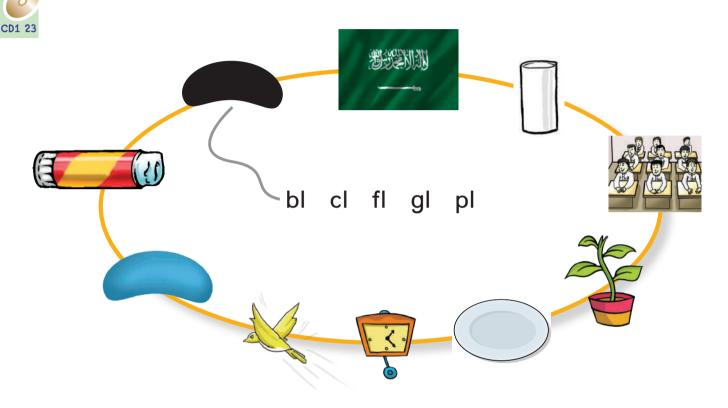
Unit 2 15



Phonics

Sounds and Letters

Listen, say, and match. Then write the missing letters.



- 1. ___ack 2. __ass 3. __ag 4. __ant
- 5. __ock 6. __ue 7. __y 8. __ate

Advice Time -

Ask and you'll never be lost.



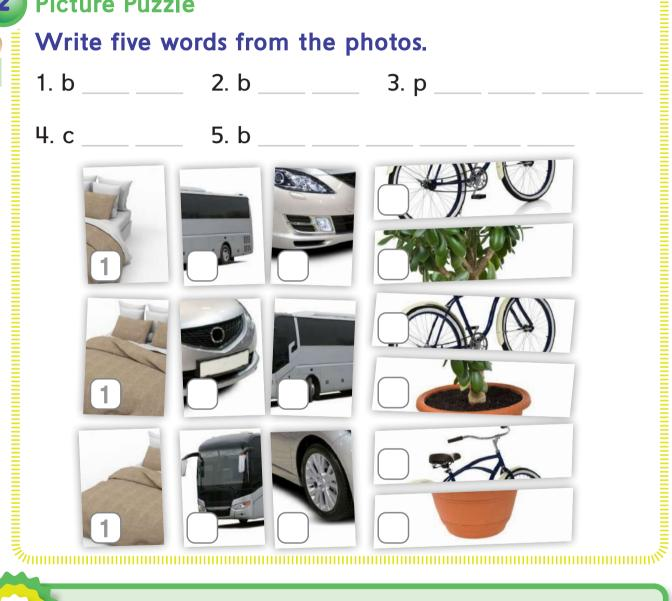




Picture Puzzle



1. b	2. b	3 n
1. D	Z. D	3. p



I Can ...

· listen, point, and match pictures, words, and letters.



• say, read, and write the sounds for bl, black; cl, clock; fl, flag; gl, glass; pl, plant.





Now go to page 46

Unit 2 **17**



Unit 3 My House





- 2 Practice the talks in pairs.
- Act out the talks in pairs.









CD1 26



I Can ...

act out the talks about showing around the house with a partner.


show someone around my house.







Rhythms and Listening



Sounds and Letters

Listen, say, and match. Then write the missing letters.









frog


My friend is eating ___ies.







Don't forget to repeat "Where?"



I Can ...

- · chant the Where's the Boy? chant.
- ask "Where's ... ?" when I want to know where someone is.







Now go to page 47



Words in Action



Listen, point, and say.



The mouse is on the chair.





The mouse is in the cupboard.

The mouse is under the bed.





The mouse is next to the fridge.

The mouse is behind the table.



Sounds and Letters

Listen, say, and match. Then write the missing letters.





cloud mouse



house -



mountain

The m se is in the h se.



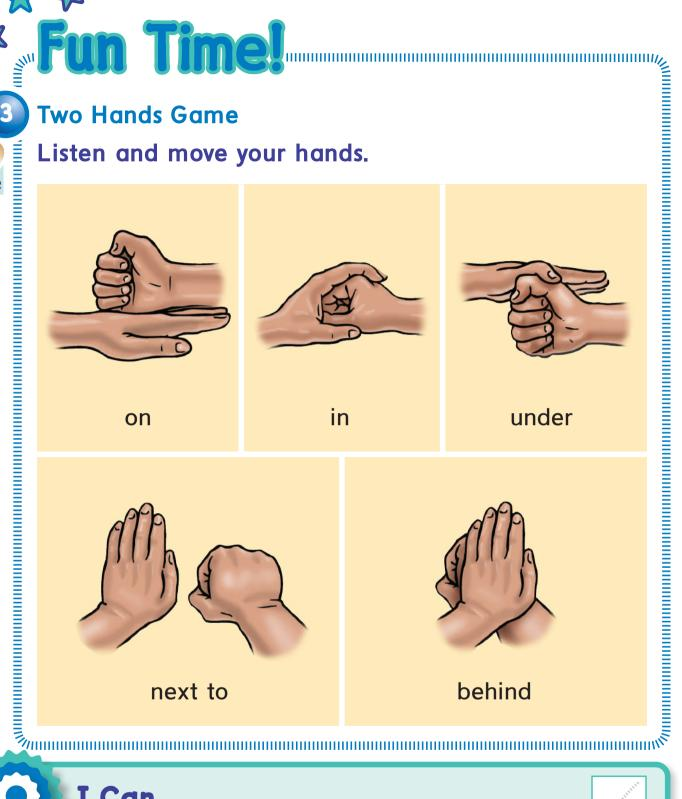


















I Can ...

- say the names of three pieces of furniture.
- play the Two Hands Game.





Now go to page 48



Phonics



Read and color o and u.



The Ox Story

An ox sat on a box. He had fun in the sun. He was hot.

He sat under a tree.

Then he was not hot.







1. How do you spell **ox**?

2. How do you spell box? b-o-x

3. How do you spell fun? f-u-n

4. How do you spell sun? S-U-N

5. How do you spell hot? h-o-t


6. How do you spell **not**? **n-o-t**





Speed-reading

Make pairs. Read together and clap.



nut but cut sun



I Can ...

· say the spelling of two three-letter words.

 read the three-letter word speed-reading list by myself.





Advice Time

You can buy a house but not a home.




Now go to page 49

Unit 3 **25**



Unit 4 My Things

















 act out the talks about candy with a partner.

count from one to thirty.

Advice Time

Let the baker bake your bread even if he eats half of it.





GOAL 26



Rhythms and Listening



Chant and point.



Things on My Desk

Pens and pencils,

Pens and pencils.

Paper and glue,

Paper and glue.

Scissors and erasers,

Scissors and erasers.

Candy for you,

Candy for you.



Sounds and Letters

Listen, say, and match. Then write the missing letters.






__ails are __all and quiet.











- chant the *Things on My Desk* chant.
- ask to borrow some things in class.

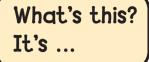


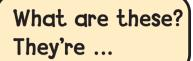


Unit 4



Words in Action







Listen, point, and say.



1. a comic book



2. comic books



3. an MP3 player



4. MP3 players



5. a wallet



6. wallets



7. a watch



8. watches



Practice the sentences. Play the Copycat Game.











Pointing Race



















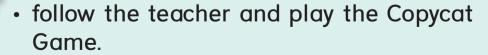












ask "What's this?" or "What are these?"



GOAL 30



Now go to page 50

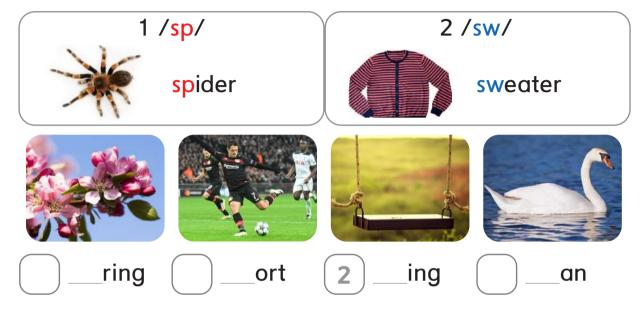
Unit 4



Phonics

1

Listen, say, and number 1 or 2. Then write the missing letters.



2 Read and color all the vowels, a, e, i, o, and u.



A Funny Day

A fot eat sot on a mat.

A fat hen sat on a pen.

A fot fox sot in a box.

And a fat bug sat on a rug.







Find the numbers and draw lines.



Listen, count, and say the missing numbers. Then



I Can ...

- read the story "A Funny Day" by myself.
- count from 40 to 100.



Now go to page 51


Unit 4 33



Unit 5 My Day, Animals, Places

Talk Time

1 Listen and say.



- 2 Practice the talks in pairs.
- 3 Practice and act out the talks in pairs.









What time is it?

Listen and number.

Grammar Toolbox

Do you watch TV in the evening? Yes, I do. / No, I don't.

What time do you get up? I get up at six o'clock.

I/you/we/they get up at 6 o'clock.











seven

three

nine

twelve

eleven

Check school days in your country. 5

/						
Sunday	Monday	Tuesday	Wednesday	Thursday	Friday	Saturday

Ask and answer in pairs.

What time do you get up on Saturday?

I get up at o'clock!



CD1 47

From Sunday to Thursday	YOU	YOUR FRIEND	
1. What time / get up?		7 o'clock	
2. What time / go to school?			
3. Where / eat lunch?			
5. What time / come home?			
6 Mhat / do in the evening?			
6. What / do in the evening?			111111111
I Can		111111111111111111111111111111111111111	
	uestions about	t his / her day	Topod GOA

 tell the time, ask, and talk about everyday activities





Rhythms and Listening




Listen, chant and match.



Which animal is it?

Its jaws are huge. They crush and chew. It can walk and swim It can hunt for food!



Their skin is green, Their eyes pop out. They can jump and dive, They are loud and fun.





Listen, point, and circle YES or NO. Practice in pairs.



Can ostriches run? Can they fly?

(YES)/ NO

YES / NO

🚵 Can kangaroos fly? YES / NO

Can they jump?

YES / NO



Can polar bears swim? YES / NO

Can they speak?

YES / NO

Ostriches can run but they can't fly!

Kangaroos _____ but ____

Polar bears _____ but ____

Advice Time _____

Birds of a feather flock together.





Listen and chant. Write the words.

(0)	
CD1 51	

cloudy sunny



It's _____ and hot,



It's _____ and gray



There's no sun today!

It's _____ and wet



We're not there yet!

It's _____ and cold



Don't catch a cold!

It's cloudy and cool,


Get out of the pool!





Talk about the weather in your town.

summer autumn winter spring



It's sunny and very hot in summer!



I Can

- · chant, ask, and talk about animals using "can" or "can't"
- talk about the weather





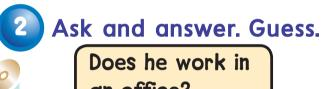
Unit 5



Words in Action

Listen and practice. Match words and pictures.





Yes, he does. an office? No, he isn't. Is he an architect? No, he isn't. Is he a technician? He's a businessman. I give up! What does he do?

Grammar Toolbox

What does he / she do? He / She's a teacher. Does he / she work in an office? Yes, he / she does. / No, he / she doesn't. He/ She works / doesn't work at the airport.

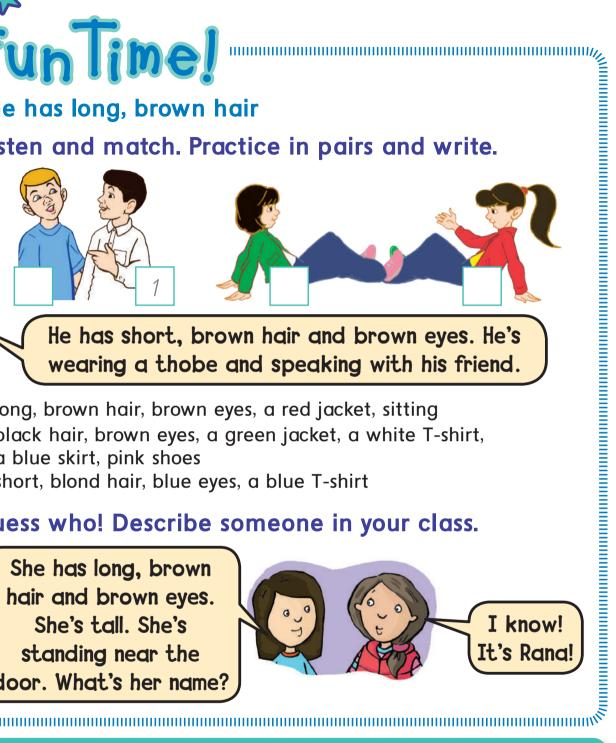




She has long, brown hair

Listen and match. Practice in pairs and write.





He has short, brown hair and brown eyes. He's wearing a thobe and speaking with his friend.

- 2. long, brown hair, brown eyes, a red jacket, sitting
- 3. black hair, brown eyes, a green jacket, a white T-shirt, a blue skirt, pink shoes
- 4. short, blond hair, blue eyes, a blue T-shirt





71 56 She has long, brown hair and brown eyes. She's tall. She's standing near the door. What's her name?





I Can

- ask and talk about jobs / what someone does GOAL 37
- talk about someone's appearance using "have", "has"







Unit 5



Phonics

1 Listen, point and say. Write ea or ee.





sleep






read





head



2 Listen, point, and say.



Look at this picture. There is a man, a woman and a child. It's a small family.





In this picture, there are three men, three women, and five children.



It's a tooth.





(What are those?

They're teeth.

3 Ask and answer in pairs. Use that or those.











Fun Time!

Places in Town

4 Listen, find and write. Practice in pairs.



There's a restaurant on the corner, next to the bookstore. There's a train station opposite the supermarket. There's a gym between the supermarket and the bus station.

There's a post office **between** the museum and the school.
There's a park **near** the supermarket.



Things in the House





- 1. There's a table between the sofa and the armchair.
- 2. There's a rug behind the bed.
- 3. There's a table opposite the fridge and the stove.
- T F
- T F
- ΓF



Practice in pairs. Make your own sentences.

I Can ...

- make the sounds for ee and ea, use irregular plurals and "that" / "those".
- talk about places in town and things in the house using "there is", "there are".





Unit 5



Words with -s ending

Listen, point, and say.








pizza / pizzas




orange / oranges


2 Look at the picture, write the word, and check ✓ the sound. Then listen and check your answers.







6.







Phonics Practice

Words with bl, pl Consonant Blends

CD3 04 1 Listen, point, and say. Write bl or pl.










Listen, check, and write.







Words with short and long oo

Listen, point, and say.



Read and circle L for Long or S for Short. Then listen, check, and say.

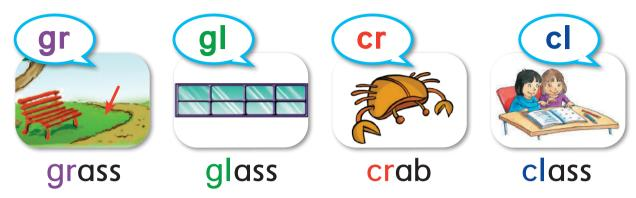




Phonics Practice

Words with gr, gl and cr, cl

Listen, point, and say.



Listen to the sound, check ✓, and write. Then draw a line to the right picture.

- 1. gr ☑ gl □ gr_een
- 2. gr 🗌 gl 🔲 ____ass
- 3. gr ☐ gl ☐ ____ue
- 4. gr □ gl □ ____ay
- 5. gr 🗌 gl 🗌 ____asses



3 Listen and circle the word. Then match with a picture.

- 1. crayon crane rayon clay
- 2. club crab crib clot
- 3. crowd coward clod cloud
- 4. crush class lash rush





1/7/00 10:04 DM

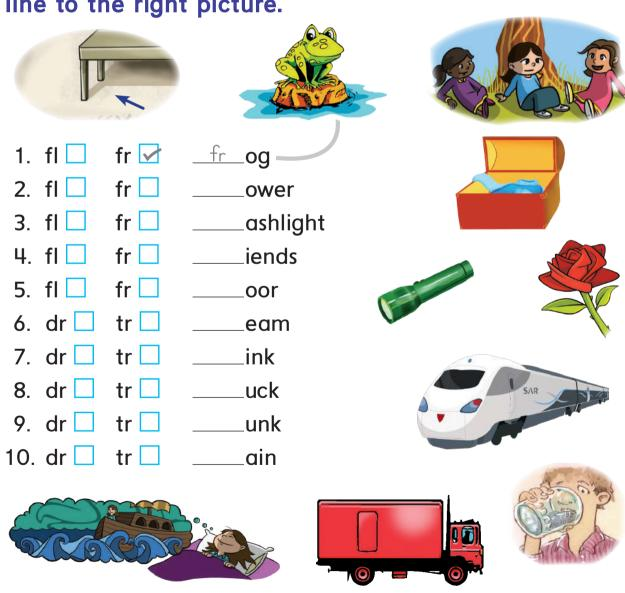


Words with fl, fr and dr, tr

Listen, point, and say.



Listen to the sound, check ✓, and write. Then draw a line to the right picture.





Phonics Practice

Words with br, pr

Listen, point, and say. Write br or pr.

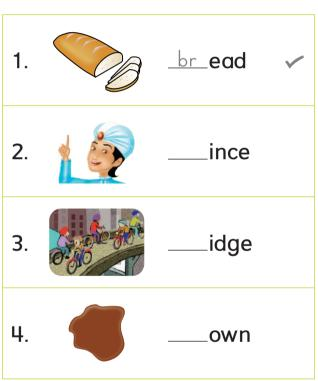








2 Look at the pictures and write *br* or *pr*. Then listen and check.





3 Tongue Twister. Read and say this as fast as you can.

My brother prepares prawn sandwiches with brown bread and eats them on the bridge.





Words with wh, w, h, and ph

Listen, point, and say.











walk

whale

hose

whose

phone



2 Listen and circle the silent letter.

silent w/h

1.	where	W	h
2.	what	W	h

sile	ent	w/h
0	W	h

3.	who	W	h
4.	whose	W	h

silent w/h

5.	whales	W	h
6.	white	W	h





shop ship whale cherry phone whistle photo white

5.

7.

8.

1.		ph whole
2.	000	ph sh
3.		ch wh
4.		wh ph







Phonics Practice

Words with sm, sn and st, sl

cb3 18 1 Listen, point, and say.



Listen and circle *sm*, *sn*, *st*, or *sl*. Then write and match with the right picture.

1. sm sn st sl sn orkel

snorkel

2. sm sn st sl ____ot

3. sm sn st sl fir____

1

4. sm sn st sl ____eep

st

5. sm sn st sl ____ile

6. sm sn st sl ____icker







Swim and snorkel, Watch the fish. Starfish, shellfish Any fish you wish!

An eel, a shellfish, I stop and touch And try to catch a small red crab!













Words with bl, br, fl, fr, cl, cr, dr

• Write the words and read.

flag green fresh black swan clock frog fruit crayon brown







1. a <u>brown</u> <u>crayon</u> 2. a _____ 3. a ____



4. The _____ is on the _____.



5. The _____ is in the basket.



The whee	els the
	round and round,
Round an	id round,
Round an	ıd
The	on the bus
Go	and round,
All the w	ay to town.

The driver on the bus	
Says, "Move	back!"
"Move on back!"	
"Move on back!"	
The on the	bus
Says, "Move on back!"	,
All the	town.





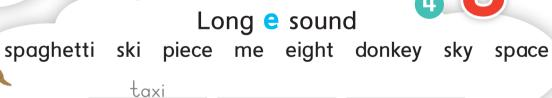
Phonics Practice

Long vowel sounds

Read and circle the words that don't belong. Then listen, check, and write them in the correct cloud.









\bigoplus

Picture Dictionary



an airport p15




an ambulance p14



a bathroom p19



a bear p4



a bedroom p19



behind p22



a bus p14




candy p26



a chimpanzee



a comic book p30




a crocodile p6



a dining room p19









a giraffe p3

glue p28

go p12



a green light p12



a hippo p6



a hospital p15



in p22



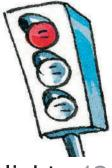
a kangaroo p3



a kitchen p19



a koala p3




light p12



a lion p3



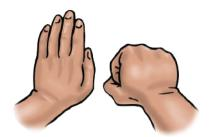




a monkey p4



a motorbike p14



next to p22



on p22



an ostrich p3



paper p28



pencils p28



pens p28



a police car p14



a rose p4



a rhino p3



a school p15







scissors p28



a space station p15



stop p12



a table p22



a tail p4



a taxi p14



a train p14



a truck p14



under p22



wait p12



a wallet p30



a watch p30





CD 1 Audio Track List

Track	Unit	Student Book Section
2	1	Exercise 1. Listen and point
3	1	Exercise 4. Find the Animal
4	1	Exercise 1. Chant and mime
5	1	Exercise 2. Listen, say, and match
6	1	Exercise 3. What Animal Is This?
7	1	Exercise 1. Listen, point, and say
8	1	Exercise 3. Animal Two Hints Game
9	1	Exercise 1. Listen, point, and say
10	1	Exercise 2. Listen, point, and say
11	1	Exercise 3. Listen, say, and match
12	1	Exercise 4. Read and number
13	1	Exercise 5. Phonics Race
14	2	Exercise 1. Listen and point
15	2	Exercise 3. Listen, point, and say
16	2	Exercise 4. Which Way Are You Looking?
17	2	Exercise 1. Chant and do the actions
18	2	Exercise 2. Listen, say, and number
19	2	Exercise 3. Traffic Signal Game
20	2	Exercise 1. Listen, point, and say
21	2	Exercise 2. Practice the words in pairs
22	2	Exercise 3. Take a Trip!
23	2	Exercise 1. Listen, say, and match
24	2	Exercise 2. Picture Puzzle
25	3	Exercise 1. Listen and point
26	3	Exercise 4. An Old House
27	3	Exercise 1. Chant and point
28	3	Exercise 2. Listen, say, and match
29	3	Exercise 3. Where? Relay
30	3	Exercise 1. Listen, point, and say

Track	Unit	Student Book Section
31	3	Exercise 3. Listen, say, and match
32	3	Exercise 3. Two Hands Game
33	3	Exercise 1. Read and color
34	3	Exercise 2. Listen and spell
35	3	Exercise 3. Speed-reading
36	4	Exercise 1. Listen and point
37	4	Exercise 4. Word Hunt
38	4	Exercise 1. Chant and point
39	4	Exercise 2. Listen, say, and match
40	4	Exercise 3. Borrowing Things Relay
41	4	Exercise 1. Listen, point, and say
42	4	Exercise 3. Pointing Race
43	4	Exercise 1. Listen, say, and number
44	4	Exercise 2. Read and color
45	4	Exercise 3. Find the numbers and draw lines
46	5	Exercise 1. Listen and say
47	5	Exercise 4. Listen and number
48	5	Exercise 6. Ask and answer in pairs
49	5	Exercise 1. Listen, chant and match
50	5	Exercise 2. Listen, point, and circle
51	5	Exercise 3. Listen and chant
52	5	Exercise 4. Talk about the weather
53	5	Exercise 1. Listen snf practice
54	5	Exercise 2. Ask and answer
55	5	Exercise 3. Listen and match
56	5	Exercise 4. Guess who
57	5	Exercise 1. Listen, point, and say
58	5	Exercise 2. Listen, point, and say
59	5	Exercise 4. Listen, find, and write
60	5	Exercise 5. Listen, read, and circle



CD 2 Audio Track List

Track	Unit	Workbook Section
2	1	Exercise 1. Listen, point, and practice
3	1	Exercise 1. Listen, point, and practice
4	1	Exercise 1. Listen, chant, and mime
5	1	Exercise 1. Listen and say what animal it is
6	1	Exercise 1. Listen, point, and practice
7	1	Exercise 1. Listen to two hints and guess
8	1	Exercise 1. Listen, point, and match
9	1	Exercise 1. Listen and write the missing letters
10	2	Exercise 1. Listen, point, and practice
11	2	Exercise 1. Listen, point, and practice
12	2	Exercise 1. Listen and chant
13	2	Exercise 1. Listen, point, and practice
14	2	Exercise 1. Listen and practice
15	2	Exercise 1. Listen and match
16	2	Exercise 1. Listen, point, and match
17	2	Exercise 1. Listen and write the words
18	3	Exercise 1. Listen, point, and practice
19	3	Exercise 1. Listen and write
20	3	Exercise 1. Listen and chant
21	3	Exercise 1. Listen and practice

Track	Unit	Workbook Section
22	3	Exercise 1. Listen and practice
23	3	Exercise 1. Listen and play
24	3	Exercise 1. Listen and spell
25	3	Exercise 1. Listen and read
26	4	Exercise 1. Listen, point, and practice
27	4	Exercise 1. Listen, point, and practice
28	4	Exercise 1. Listen, chant, and point
29	4	Exercise 1. Listen and practice
30	4	Exercise 1. Listen, point, and practice
31	4	Exercise 1. Listen, point, and practice
32	4	Exercise 1. Listen and read
33	4	Exercise 1. Listen and connect the numbers
34	5	Exercise 1. Listen, point, and practice
35	5	Exercise 1. Listen, point, and say.
36	5	Exercise 1. Listen, point, and chant
37	5	Exercise 1. Listen, point, and chant
38	5	Exercise 1. Listen and practice
39	5	Exercise 1. Listen, read, and number
40	5	Exercise 1. Listen and say
41	5	Exercise 1. Listen and point

CD 3 Audio Track List

Track	Unit	Phonics Practice
02	1	Exercise 1. Listen, point, and say
03	1	Exercise 2. Look at the picture, write
04	1	Exercise 1. Listen, point, and say
05	1	Exercise 2. Look at the pictures and match
06	2	Exercise 1. Listen, point, and say
07	2	Exercise 2. Read and circle
08	2	Exercise 1. Listen, point, and say
09	2	Exercise 2. Listen to the sound, check
10	2	Exercise 3. Listen and circle
11	2	Exercise 1. Listen, point, and say
12	2	Exercise 2. Listen to the sound, check

Track	Unit	Phonics Practice
13	3	Exercise 1. Listen, point, and say
14	3	Exercise 2. Look at the pictures and write
15	3	Exercise 1. Listen, point, and say
16	3	Exercise 2. Listen and circle
17	3	Exercise 3. Listen, circle, and write
18	3	Exercise 1. Listen, point, and say
19	3	Exercise 2. Listen and circle
20	3	Exercise 3. Listen, point, and say
21	4	Exercise 1. Listen, complete, and chant
22	4	Exercise 1. Read and circle



Word List

airport	15	Here you go.	29	school	15
ambulance	14	hippo	3	scissors	28
architect	38	hospital	15	seventy	33
astronaut	38	Hurry up!	21	sheep	12
bathroom	19	I'll show you around.	18	ship	12
bedroom	19	in	22	sixty	33
behind	22	kangaroo	3	slip	12
bicycle	14	kitchen	19	smart	6
bread	8	koala	3	smile	28
bus	14	legs	6	snail	28
candy	26	Let's count them.	26	snake	3
car	14	lion	3	space station	15
chew	36	living room	19	spider	32
chimpanzees	6	meat	8	stop	10
chip	12	monkey	4	stripes	6
cloud	22	the moon	8	swan	32
comic book	30	motorbike	14	swim	36
cook	8	mouths	6	swing	32
crocodile	6	MP3 player	30	table	22
crush	36	next to	22	tail	4
cube	8	ninety	33	taxi	14
dining room	19	on	22	taxi stand	15
dive	36	ostrich	3	teeth	6
eat lunch	35	paper	28	these	30
eighty	33	peach	8	thirty	26
Excuse me.	10	pencils	28	this	30
feather	8	pens	28	tiger	3
fifty	33	plant	16	train	14
firefighter	38	pilot	38	train station	15
flag	16	play	34	truck	14
fly	16	polar bear	36	trunk	4
forty	33	police car	14	twenty	26
fox	4	present	20	under	22
fries	20	prize	20	wait	12
frog	20	Quick!	21	wallet	30
front door	19	red light	12	watch	30
get up	34	rhino	3	yard	20
giraffe	3	rocket	15	yellow light	12
glue	28	rope	4	zebra	3
go	10	rose	4		
green light	12	row	27		





7/5 معارف ومهارات اللغة الإنجليزية للصف الخامس الابتداقي

	معارف ومهارت البعه الإنجليزية للصف الخامس الابتداي		الفترة Session			
الحد	By the end of grade five students will be able to:	الأولى	الثانية	الثائثة	الرابعة	الرمز
الأدنى	, 0	l ^{si}	2"d	3 rd	4 th	Code
	Recognise short and long vowels: (long a as in "dates", long I as in "rice",					
	long o as in "rose", long e as in "teacher", short e as in "bread", long oo as					
X	in "food", short oo as in "book", long u as in "computer", short u as in	V ⁱ		V		1/7/5
	"duck").					
	Recognise and differentiate between the endings of plural nouns (/s/ as in					
x	"cats", /z/ as in "birds", /iz/ as in "dresses").		v ⁱ	v ⁱ		2/7/5
x	Recognise and produce some English digraphs (ch, sh, ph, wh).	V	V	V		3/7/5
X	Recognise and produce some ringish digraphs (ch, sh, ph, wh). Recognise and produce some consonant blends (pl, cl).	v.	Y	v.		4/7/5
	Recognise and produce some English consonant blends (cr as in "crisps", gr	٧		٧		4(7).7
		v ⁱ	Į.	Į.	v.	51715
Х	as in "green", fr as in "friend", pr as in "prince", pl as in "plant", gl as in	γ	٧	γ	V	5/7/5
	glass", fl as in "fly", sl as in "sleep").					
	Recognise and produce some English consonant blends (br as in "brown",		v.	Į.	v ⁱ	64545
Х	dr as in "dress", tr as in "tree", st as in "star", sp as in "spoon", sn as in		٧	γ	V	6/7/5
	"snake", sm as in "small", sw as in "swim").	- 1	- 1	V	,	
X	Ask questions using What, Who, Where.	V .	V		V /	7/7/5
	Identify irregular plural nouns.	V [']	√.	√ √	V V	8/7/5
	Use the intensifier very.	- 1	V	V	V	9/7/5
Х	Introduce people to each other, e.g. This is Abdullah.	V .	,	,	,	10/7/5
Х	Identify and talk about people using the verb to be.	V.	√ ,	V.	V	11/7/5
Х	Identify and talk about toys, games and classroom objects.	V.	V	V	V	12/7/5
Х	Identify and talk about rooms/items in a house.				v ⁱ	13/7/5
x	Describe location using prepositions of place (in, on, under, next to,		V	V	V	14/7/5
	between).					
Х	Describe physical appearance. Express possession using the verb to have and mylyour/his/her/our.		v ⁱ	v ⁱ		15/7/5
Х		V	V		V	16/7/5
	Describe animals using possessive adjectives (its, their).		√	√	ν	17/7/5
X	Talk about ability (can/can't).				V	18/7/5
	Talk about ability (can/can't). Ask about number using How many?. Identify and talk about places in a town and their location using there is,				V	19/7/5
	, ,				V	20/7/5
	there are and next to, opposite, between.					20171.
X	Talk about the weather.		√.		V	21/7/5
Х	Talk about likes and dislikes.	V ⁱ	V		v ⁱ	22/7/5
	Talk about food using want and describe different kinds of food and drink		v ⁱ			23/7/5
	using adjectives (e.g. hot/cold/sweet/sour/salty).					2.9 77.7
х	Make suggestions using Let's.	v ⁱ	v ⁱ			24/7/5
х	Ask about and tell the time (o'clock only).				v ⁱ	25/7/5
	Identify and talk about the days of the week, months and seasons.		v ⁱ		v ⁱ	26/7/5
X	Ask and respond to simple sentences about everyday activities in the	v ⁱ		v ⁱ	v ⁱ	27/7/5
	Present Simple tense using the first and second person singular.					41(113
X	Greet someone politely at different times of the day, e.g. Good	v ⁱ	√			28/7/5
	morning/afternoon/evening. Say Goodbye/Good night.					40[7[3
X	Identify and talk about different times of the day (morning, afternoon,		v ⁱ	V	v ⁱ	29/7/5
	evening, night).					4111.7
Х	Identify prepositions of time (in, on, at).			v ⁱ	v ⁱ	30/7/5
	Ask about activities happening at the moment of speaking using the Present	V ⁱ	V ⁱ	V		31/7/5
	Progressive (Affirmative, Negative, Interrogative and short answers).					.71(1(.)
X	Identify occupations and talk about what someone does using the Present				V	32/7/5
	Simple (Affirmative, Negative, Interrogative and short answers).					.74(11.7
	Ask and answer about possession using the Possessive Case and whose.	v ⁱ	v ⁱ			33/7/5
	Identify and talk about clothes.	V			v ⁱ	34/7/5
X	Follow a short simple text while listening to the audio recording.	v ⁱ	V	V	v ⁱ	35/7/5









			الفترة Session				N
الحد الأدنى		By the end of grade five students will be able to:	الأولى 1°1	الثانية 2 ⁻⁴	الثالثة 3 rd	الرابعة 4 ⁰	الرمز Code
X		Read and count cardinal numbers to 100.				V	36/7/5
	eading	Read and count ordinal numbers from 1st to 10th.	v ⁱ				37/7/5
Х	lead	Read and comprehend simple sentences.	v ⁱ	√	√	v ⁱ	38/7/5
Х	4	Read simple short illustrated stories.		v ⁱ	√,	v ⁱ	39/7/5
X		Spell accurately a small number of high frequency words.	v ⁱ	v ⁱ	√.	V	40/7/5
Х		Write short simple words/phrases to complete a paragraph.	v ⁱ	v ⁱ	√ ⁱ	v ⁱ	41/7/5
Х		Write short simple sentences to convey basic personal information.	v ⁱ	v ⁱ	√ ⁱ	v ⁱ	42/7/5
х		Apply basic rules of punctuation (e.g. use capital letters, full stops, commas, question marks).	V	Ý	V	v ⁱ	43/7/5
х	ing	Write short answers to written questions.	v ⁱ	v ⁱ	v ⁱ	v ⁱ	44/7/5
	Writing	Use the definite and indefinite article (a/an, the).	v ⁱ	v ⁱ	√ ⁱ	v ⁱ	45/7/5
х		Refer to people and things using demonstratives (this/that/these/those).	V	V.	Ý	√.	46/7/5
		Link ideas with commas and and.	V	V	V	v ⁱ	47/7/5
		Link ideas with but.		V.	√ ⁱ	v ⁱ	48/7/5
		Link ideas with or.			v ⁱ	v ⁱ	49/7/5









COLE CANDS

•





(

(





Contents

Workbook		
Unit 1	Wild Animals	63
Unit 2	From Here to There	71
Unit 3	My House	79
Unit 4	My Things	87
Unit 5	My Day, Animals, Places	95





Goal 01 CD2 02 Wild Animals: Talk Time

I can act out the talks about wild animals.

I listened to CD2 02 🗸 🗸 🗸 🗸 🗸 🗸 days this week.

Name _____




Listen, point, and practice. Trace.



Monkeys are cute!

Class _



Elephants are big!

Draw a monkey and an elephant. Give them names that you like and write them.

monkey

elephant

Name:

Name: _____





Goal 02 CD2 03 Wild Animals: Talk Time

I can tell friends the names of six wild animals using the animal chart.

I listened to CD2 03 🗸 🗸 🗸 🗸 🗸 🗸 days this week.

Name _____ Class ___



1

Listen, point, and practice. Trace.



1. giraffe



2. Zebro



3. ostrich



4. lion



5. hyena



6. elephant



7. chimpanzee



8. hippo



9. rhinoceros



10. snake



11. kangaroo



12.



13. iguana



14. polar bear



15. **LI**



Point to and say six animals that you like.



Goal 03 CD2 04 Wild Animals: Rhythms and Listening

I can chant the Animal chant.

I listened to CD2 04 VVVVV days this week.

Name _____





Listen, chant, and mime. Trace.



I will catch a monkey,

By the toes, by the toes.

I will catch a monkey, by the toes!

... a monkey by the toes!



I will catch an elephant, by the trunk!

... an elephant by the trunk!



... d tiger, by the tail!

... a tiger by the tail!



...d Snake, by the head!

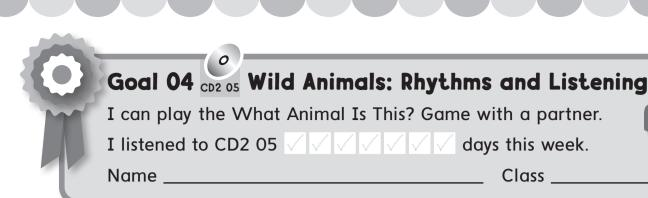
... a snake by the head!



... d bear, by the nose!

... a bear by the nose!







Class _

- Listen and say what animal it is.
- Trace and copy.



1. It's an elephant.



2. It's a monkey.



3. It's a tiger.





tiger



snake



elephant



	Goal 05 CD2 06 Wild Animals: Word	s in Action
M	I can say something about three wild ani	mals.
	I listened to CD2 06	days this week
	Name	Class

	Name		Class	
1	Listen, po	oint, and practice. Trace.	1	
		Elephants	are bi	ig.
		Zebras hav	/e stri	pes.
		Snakes have no arms or leg	gs.	
	· .	Snakes are long.		
			npanzees smart.	
2	Finish the	sentences		

- - 1. Elephants are ______.
 - 2. Zebras have ______.
 - 3. Hippos have ______.
 - 4. Snakes are _____





Goal 06 CD2 07 Wild Animals: Words in Action

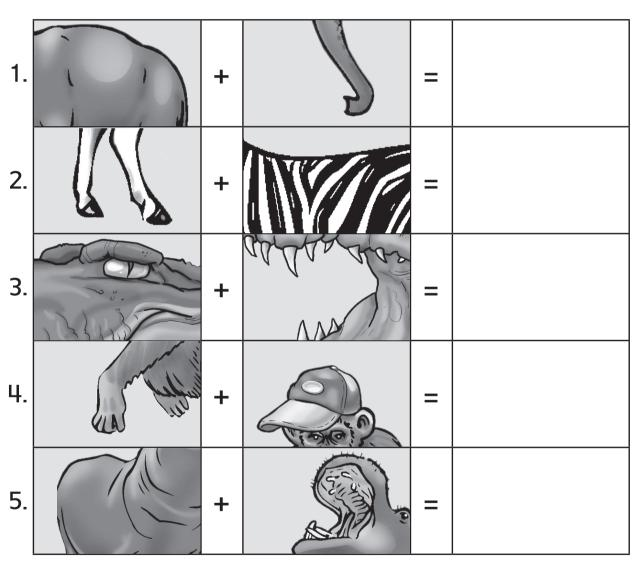
I can play the Animal Two Hints Game.

I listened to CD2 07 🗸 🗸 🗸 🗸 🗸 🗸 days this week.

Name _____ Class ___



- Listen to two hints and guess what the animals are.
- Write the animal names.



Hint Words

hippo crocodile chimpanzee elephant zebra



	2	7
1		7
3		

Goal 07 CD2 08 Wild Animals: Phonics

I can listen, point, and match pictures, words, and letters.

I listened to CD2 08 🗸 🗸 🗸 🗸 🗸 🗸 days this week.

Name _____





Listen, point, and match. Copy.

1. bread



2. bus



3. cup



4. cube



5. peach



6. feather



7. meat



Class ___



Read and draw.

boot









Goal 08 CD2 09 Wild Animals: Phonics

I can say, read, and write the sounds for ea, peach and ea, head; u, duck; u_e, cube; oo, book and oo, boot by myself.

Class _ Name _



Listen and write the missing letters.





r__s__

2.



m n

3.



 $f_{\underline{}}x$

4.



b__s

5.



k

6.



c b

Find the words in your book and copy them.

1.



2.



3.



4.



5.





Goal 09 CD2 10 From Here to There: Talk Time

I can act out the talks about directions and going places with a partner.


I listened to CD2 10 🗸 🗸 🗸 🗸 🗸 🗸 days this week.

Name _____ Class __

1 Liste

Listen, point, and practice. Trace.









Goal 10 CD2 11 From Here to There: Talk Time

I can give directions to a partner, saying "Turn left.", "Turn right.", and "Walk straight."


I listened to CD2 11 🗸 🗸 🗸 🗸 🗸 🗸 days this week.

Name _____ Class _

Listen, point, and practice. Do the actions. Trace.

Turn left. Turn left. Walk straight three steps. Turn right.

Listen to the directions and go to the exit.







Goal 11 CD2 12 From Here to There: Rhythms and Listening

I can chant the When You See a Red Light chant.

I listened to CD2 12 VVVVV days this week.

Name _____





Listen and chant. Trace.

When you see a red light, red light, red light.



Class ____

When you see a red light, stop, stop, stop.

When you see a yellow light, yellow light, yellow light.



When you see a yellow light, wait, wait.

When you see a green light, green light.



When you see a green light, go, go, go.



Color.

green	yellow	red	wait	stop	go
-------	--------	-----	------	------	----



		1	
		3	1
<	K (
4			

Goal 12 CD2 13 From Here to There: Rhythms and Listening

I can say if a traffic signal says to stop, wait, or go.

I listened to CD2 13 \checkmark \checkmark \checkmark \checkmark \checkmark days this week.

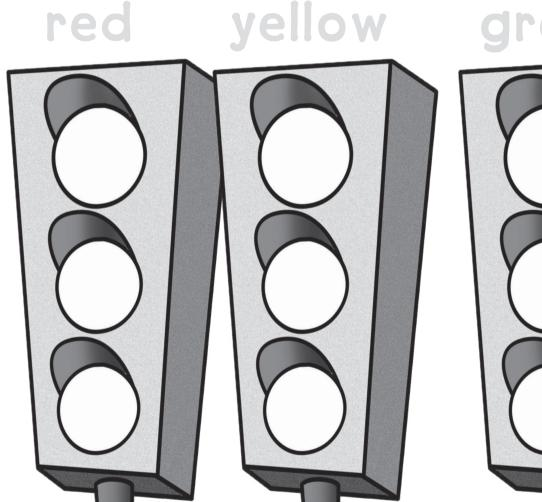
Name _____




Class ____

1

Listen, point, and practice. Trace and color.





Trace and copy.

Stop!	Wait!	Go!



0	Goal 13 CD2 14 From Here to Ther	e: Words in Action
M	I can say the names of three vehicles.	P
	I listened to CD2 14 VVVVVV	days this week. $$
	Name	Class

Listen and practice. Copy. 1. truck 2. bus 3. train 4. car 5. bicycle 6. taxi Read and answer. Say and write. 1. What's number 3? It's a ______. 2. What's number 6? It's a ______. 3. What's number 4? It's a ______.





Goal 14 CD2 15 From Here to There: Words in Action

I can tell someone two sentences like "Take a bus." or "Take a taxi."

I listened to CD2 15 \checkmark \checkmark \checkmark \checkmark \checkmark days this week.

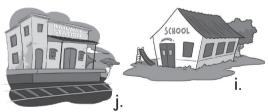
Name _____ Class _



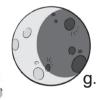




- 3. Take an airplane and go to the space station.
- 4. Take a rocket and go to the moon.
- 5. Take a bicycle and go to the hospital.









2 Trace.

I go to school by bus.

I go to school by bicycle.

I walk to school.



			2	1
	4	7	٦	N
4	₹			2
	N	-	-	
	1			5
		_		

Goal 15 CD2 16 From Here to There: Phonics

I can listen, point, and match pictures, words, and letters.

I listened to CD2 16 🗸 🗸 🗸 🗸 🗸 🗸 days this week.

Name _____



Class __



Listen, point, and match. Then copy.

1. black



2. flag



3. glass



4. class



5. plant



7. clock

cl

6. plate

8. fly



Say and match.







fl

pl



77

gl



Goal 16 CD2 17 From Here to There: Phonics

I can say, read, and write the sounds for bl, black; cl, clock; fl, flag; gl, glass; pl, plant.

I listened to CD2 17 🗸 🗸 🗸 🗸 🗸 🗸 days this week.

ame _____ Class ___



Listen and write the words.



1. It's a ____ _ __ .



2. It's a ____ _ _ _ _ .



3. It's a ____ .



bl gl fl cl pl





1. ___ ack

2. ____ ue

3. ___ ock



4. ___ ag

5. ___ ate

6. ____ y



		М	1	
7			В	
	L.			
1		M		
		4		

Goal 17 CD2 18 My House: Talk Time

I can act out the talks about showing around the house with a partner.


I listened to CD2 18 \checkmark \checkmark \checkmark \checkmark \checkmark days this week.

Name _____ Class _____



Listen, point, and practice.





Write the words.

	() B	Jan 1
4		
١.		
	0////	

This is our ___ __ __ __ .



This is our ___ __ __ __ __ .



This is our ___ __ __ __ .



This is our ___ __ __ __ __ __ __ __ ___ ___

Hint Words

living room

bathroom

kitchen)

bedroom





Goal 18 CD2 19 My House: Talk Time

I can show someone around my house.

I listened to CD2 19 \checkmark \checkmark \checkmark \checkmark \checkmark days this week.

Name _____ Class ____



Listen and write.



- 1. ____ door
- 2. ___ __ __ room
- 3. ___ ___ room
- 4. ___ room
- 5. ___ ___ ___ room



- 6. ____ __ __ __
- door









Hint Words

front door

kitchen

dining room)

bedroom

bathroom

(living room) back door





Goal 19 CD2 20 My House: Rhythms and Listening

I can chant the Where's the Boy? chant.

I listened to CD2 20 🗸 🗸 🗸 🗸 🗸 🗸 days this week.

Name _____





Listen and chant. Trace.



Where's Ali?

In the bathroom.

Class



Where's Mom?

In the kitchen.



Where's Ali?

In the dining room.



Where's Ali?

In the yard.





Where's the boy?

In the bedroom.



Write the missing words.









Goal 20 CD2 21 My House: Rhythms and Listening

I can ask "Where's ...?" when I want to know where someone is.

I listened to CD2 21 VVVVVV days this week.

Name _____ Class ____



Listen and practice. Trace.

Where's Ali? He's in the bathroom



Where's Mom? She's in the kitchen.



Where's Ali? He's in the dining room.



Where's the boy? In the bedroom.



Write.			
	Write.	Write.	Write.

1. Where's Mom? _____ in the kitchen.

2. Where's Ali? _____ in the bathroom.

Hint Words

He's

She's



1	~		-

Goal 21 CD2 22 My House: Words in Action

I can say the names of three pieces of furniture.

I listened to CD2 22 VVVVV days this week.



Listen and practice.





Class _









Unscramble the words. Write. Draw lines and match.

1. raich



2. bupcdaor



b.

3. diregf



4. ealbt



Hint Words

fridge

chair

cupboard

table





Goal 22 CD2 23 My House: Words in Action

I can play the Two Hands Game.

days this week. I listened to CD2 23 VVVVVVV

Name _____



Listen and play.



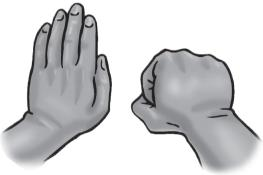




on

in

under







Class _

next to

behind











under 4. behind

5.



next to



Goal 23 CD2 24 My House: Phonics

I can say the spelling of two three-letter words.

I listened to CD2 24 🗸 🗸 days this week.

Name _____





Listen and spell. Copy.

1. ox

2. box **b-o-x**

Class _

3. fun f - u - n 4. sun


5. hot h - o - t


6. not n - o - t

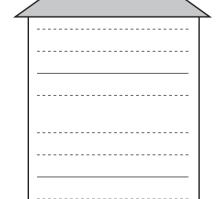


Write two words in each house.

3.











Goal 24 CD2 25 My House: Phonics

I can read the three-letter word speed-reading list by myself.

I listened to CD2 25 \checkmark \checkmark \checkmark \checkmark \checkmark days this week.

Name _____ Class __



Listen and read.

No.1		No.2		
dot	ох	nut	sun	
not	fox	but	fun	
hot	box	cut	run	

Oraw lines and connect the family words.

hot

cut

ОХ

nut

dot

but

fox

box

not





Goal 25 CD2 26 My Things: Talk Time

I can act out the talks about candy with a partner.

I listened to CD2 26 VVVVV days this week.


Name _____ Class _




Listen, point, and practice. Trace.



Sure. Here you go.



Can you unscramble the words and say the sentence?





		_
0	Goal	2

6 CD2 27 My Things: Talk Time

I can count from one to thirty.

days this week. I listened to CD2 27

Name ____



Listen, point, and practice. Then write the missing numbers on the candy.


Let's count them.

Class _

1, 2, 3, 4, 5, 6, 7, 8, 9, 10,

11, 12, 13, 14, 15, 16, 17,

18, 19, 20, 21, 22, 23, 24,



Say and write 30 to 1.





Goal 27 CD2 28 My Things: Rhythms and Listening

I can chant the *Things on My Desk* chant.

I listened to CD2 28 VVVVVV days this week.





Listen, chant, and point.



Pens and pencils,

Pens and pencils.



Paper and glue,

Paper and glue.



Scissors and erasers,

Scissors and erasers.



Candy for you.

Candy for you.



Class ____



Chant by yourself and write the missing letters.













encil

p_p_r _ _ue

sc_ssor_

and



	_		_	
(Doi		28	CI
Ι	can	(ask 1	to

Goal 28 CD2 29 My Things: Rhythms and Listening

I can ask to borrow some things in class.

I listened to CD2 29 🗸 🗸 🗸 🗸 🗸 🗸 days this week.

Name _____ Class __



Write.	

1. Can I use your _____?



2. Can I use your _____?



3. Can I use your _____?



4. Can I use your _____?



5. Can I use your _____?



Hint Words

eraser glue scissors pencil pen



Goal 29 CD2 30 My Things: Words in A I can follow the teacher and play the Copyco I listened to CD2 30 VVVVVV do Name	at Game.
	What's this?
1. A What's this? B It's a wallet.	B It's a cell phone
3. A What's this? B It's a comic book.	4. What's this?
	B It's a watch
Read and answer. Say and write.	
1. What's this? It's a	-
2. What's this? It's a	
3. What's this? It's a	
4. What's this? It's a	

	4
3	
	~

Goal 30 CD2 31 My Things: Words in Action

I can ask "What's this?" or "What are these?"

I listened to CD2 31 \checkmark \checkmark \checkmark \checkmark \checkmark days this week.

Name _____ Class ___



Listen, point, and practice.

1. What's this?



■ It's an MP3 player.

2. What are these?



They're MP3 players.

3. What's this?



4. What are these?



They're pencils.

5. What's this?



It's a watch.

6. What are these?



They're watches.



- 1. What's number 5? It's a ______
- 2. What's number 6? They're ______.





Goal 31 CD2 32 My Things: Phonics

I can read the story "A Funny Day" by myself.

I listened to CD2 32 🗸 🗸 🗸 🗸 🗸 🗸 days this week.

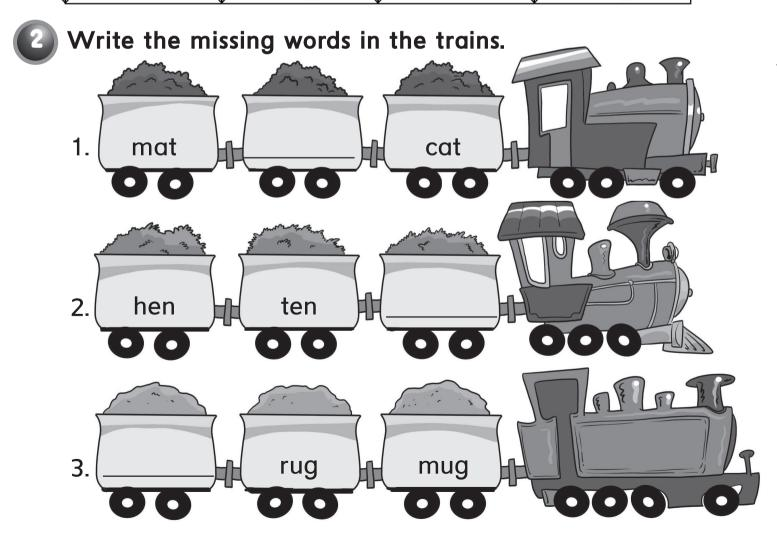
Name _____ Class ____



1

Listen and read.

No.1		No.2	
mat	box	hen	bug 😂
bat 🗼	fox 🦮	ten 10	rug 🥳
cat	ox 💮	pen	mug 🌓







Goal 32 CD2 33 My Things: Phonics

I can count from 40 to 100.

I listened to CD2 33 🗸 🗸 🗸 🗸 🗸 🗸 days this week.

Name _____



Listen and connect the numbers.

Class _

Listen and circle the correct number.

A. 35

B. 42

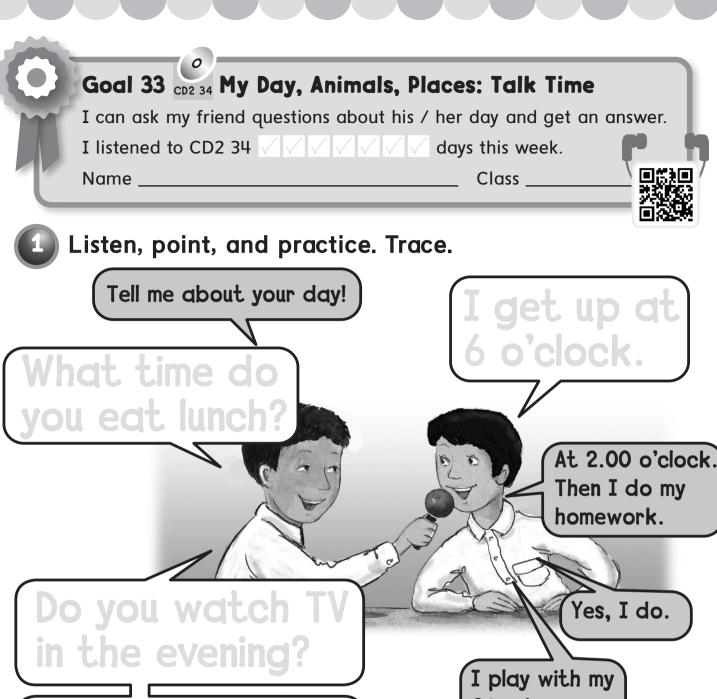
C.

D.

E.

F.





What do you do on Saturday?

friends.



- 1. Do you walk to school in the morning?
- 2. Do you do your homework in the morning?



2	
M	

Goal 34 CD2 35 My Day, Animals, Places: Talk Time

I can tell the time, ask, and talk about everyday activities.

I listened to CD2 35 \checkmark \checkmark \checkmark \checkmark \checkmark days this week.

Name _____ Class ___





Listen, point, and say. Then write.









- I get up at <u>seven</u> o'clock.
- 2. I go to school at _____ o'clock.









- 3. I eat lunch at _____ o'clock.
- 4. I go to bed at o'clock.



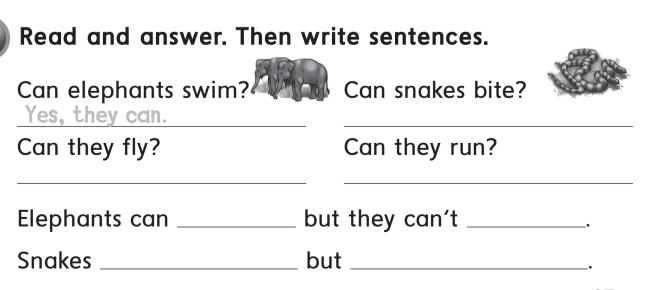
Put the days of the week in the right order. Write.

	Thursday Tuesday	Monday Sur Wednesday	nday Friday Saturday	
1	Sunday	5		
2		6		
3		7		
4				



0	Goal 35	CD2 36 My Day	, Animals,	Places: Rhy	ythms and	Listening
M		, ask, and talk				7
	I listened t	o CD2 36 🗸	Arren Arren Arren Arren	√ √ days t	his week.	
						24767874
	Name			C	Class	
1		oint, and o	chant. W			 ords.

Hage				Janne	uive)
Which c	unimal is	it?			Maria
Its jaws	s are _		•		
They cr	ush and	chew.		Minut Jan	
It can		$_$ and			The state of the s
It can I	nunt for	food!			
Their sk	kin is		— •	6 6 6	9 8
Their ey	es pop	out.		Tes as the	
They co	ın	q	nd		_1
They ar	e loud d	and fun	•		





	7	. "
55		
-		
	M	

Goal 36 CD2 37 My Day, Animals, Places: Rhythms and Listening

I can talk about the weather.

I listened to CD2 37 \checkmark \checkmark \checkmark \checkmark \checkmark days this week.

Class _





L13	ten, point,	una cna	III. VVIIIC	tile iiiiss	ing words.
	cloudy	rainy	sunny	snowy	windy
		It's	sunny a	nd hot,	
		Sit in th	ie shade a	nd talk	
		It's	a	nd gray	
	1.0	There's	no sun to	day!	
		It's	a	nd wet	
		We're r	not there y	vet!	
A.		It's	a	nd cold	



Don't catch a cold!



It's cloudy and cool, Get out of the pool!





Write.

A Two animals that live in very cold places:

Two animals that live in very hot places:



1			. '	
€	K			
	6	`		
	1			

Goal 37 CD2 38 My Day, Animals, Places: Words in Action

I can ask and talk about jobs / what someone does.

I listened to CD2 38 \checkmark \checkmark \checkmark \checkmark \checkmark days this week.

Class _____





Listen and practice. Write.

astronaut computer technician businessman cook doctor firefighter pilot teacher farmer





businessman











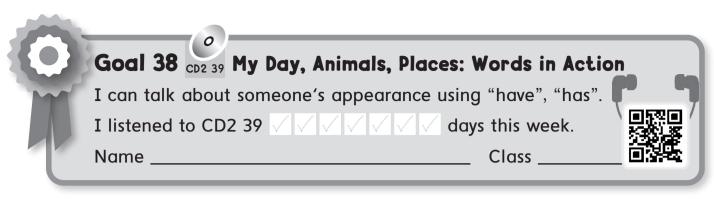


Read and answer. Write.

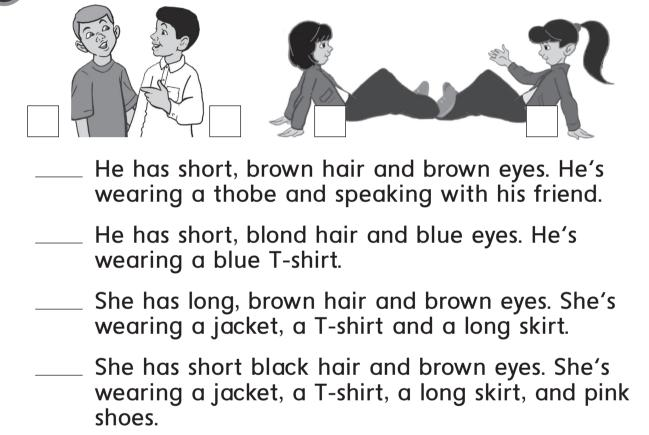
Does your father work in an office?	
Does he work at the airport?	

What does he do?





Listen, read, and number.



Read and answer about a friend.

1.	What's his/her name?	
2.	Is he/she tall or short?	
3.	Does he/she have long or short hair?	
↓.	What's he/she wearing?	

- 5. What's he/she doing?



Goal 39 CD2 40 My Day, Animals, Places:	Phonics	
I can make the sounds for ee and ea, use in "that" / "those".	regular plurals and	0
I listened to CD2 40 VVVVVV do	ays this week. $^{ m extsf{ iny}}$	
Name	Class	

💵 Listen and say. Write *ea* or *ee*.









1. h___ d 2. sh___ p 3. m___ t 4. br___ d

Write about the pictures. Use there is / there are.



There _____is a man.

There _____

There



There _____ There

There _____

3 Write.	feet	foot	mouse	mice	teeth	tooth

1.	رکعی	Inat's a foot.
2.	CAN TON	
2	009	

5. 6.





Goal 40 CD2 41 My Day, Animals, Places: Phonics

I can talk about places in town and things in the house using "there is", "there are".


I listened to CD2 41 🗸 🗸 🗸 🗸 🗸 🗸 days this week.

Name _____ Class _



1

Listen and point. Then circle T or F.



1. There's a bookstore between the restaurant and the train station.

- (T) F
- 2. There's a museum near the restaurant.
- T F
- 3. There's a bus station next to the school.
- T F
- 4. There's a supermarket opposite the gym.
- T F
- 5. There's a school between the post office and the train station.
- T F

2

Find photos about places in your country and make

a poster. Write:

- · where the place is
- something about the place

Faisaliah Tower

Faisaliah Tower is in Riyadh.

It is very tall.





We Can! is a new, exciting, and unique goal-oriented six-level series for elementary students. In We Can! McGraw-Hill Education provides the means for developing the three indispensable elements for success in English - a good curriculum, a good teacher, and good teaching material

We Can! Unique Features:

Easy to Evaluate

Two learning goals per lesson make progress easy to see for students, teachers, and parents.

• Spiral Curriculum

Students constantly recycle and reuse previously learned language.

• English for Real Communication

Students use English in a real, practical way inside and outside the classroom.

• Rhythm and Pronunciation

Students master rhythm and pronunciation skills through chants, movement, drama, and role-plays.

• Balanced Use of Phonics

Students learn good pronunciation and to read and write on their own

• Expansion of Discourse

Students develop language competence beyond the sentence level with carefully designed, fun, experience-based activities.







