

لمادة من مكتبة طلابنا ألم تحميل ملف المادة من مكتبة طلابنا ألم تحميل ملف الموقع الموق

www.tlabna.net

مكتبه طلابنا تقدم لكم كل مايحتاج المعلم والمعلمه والطلبه , الطبعات الجديده للكتب والحلول ونماذج الاختبارات والتحاضير وشـروحات الـدروس بصيغـة الـورد والبي دي اف وكذلك عروض البوربوينت.



المملكة العربية السعودية Kingdom of Saudi Arabia







H. Q. Mitchell - Marileni Malkogianni

English Language

Elementary Stage Fifth Elementary Grade First Semester

اللغة الإنجلي

المرحلة الابتدائية الصف الخامس الابتدائي الفصل الدراسي الأول



Published by

mm publications إم إم للنشر

طبعة ١٤٤١/١٤٤٠ ه 2019/2020 Edition



Track list for Student's CD/CD-ROM

	rack list for Student's CD/CD-ROM						
Track	-	Module	Activity	Trac	k	Module	Activity
1		Titles		46	3	Phonics Plurals s /s/, s /z/, es /ɪz/	
2		Hello	1. Look and listen			(Workbook)	2. Listen and number
3	1	Phonics dates - white - rose	1. Listen and say	47	3	Phonics Plurals s /s/, s /z/, es /ɪz/	
4	1	Phonics dates - white - rose	2. Listen and chant			(Workbook)	3. Listen and match
5	1	Phonics dates - white - rose		48	3	A chant	Vocabulary
		(Workbook)	1. Listen, say and circle	49		A chant	1. Listen and match
6	1	Phonics dates - white - rose	, 3	50	3		Vocabulary
		(Workbook)	2. Listen and number	51	3	Smart kids	1. Look and listen
7	1	Phonics dates - white - rose		52	3		Vocabulary
		(Workbook)	3. Listen, say and write	53	3		1. Look and listen
8	1	A chant	Vocabulary	54	3		Vocabulary
		A chant	1. Listen and match	55	3		1. Listen and say
		Smart kids	Vocabulary	56	3		Listen and chant
		Smart kids	1. Look and listen	57	3		1. Listen, say and circle
		Comic	Vocabulary	58	3		2. Listen and number
		Comic	1. Look and listen	59	3		3. Listen, say and
		Let's play	Vocabulary	29	3	Friorics Climp - Sileep (Workbook)	complete
		Phonics t ea cher - br ea d	Listen and say	60	3	Story time	1. Look and listen
		Phonics teacher - bread	Listen and chant	l		_	
		Phonics teacher - bread	Z. Listeri ana chant	61	3	Revision (Workbook)	1. Listen and number
17	'	(Workbook)	1 Liston say and sixele	62	3	Project	1. Listen and read
10		,	1. Listen, say and circle	63	3	Project (Workbook)	1. Look and listen
18	1	Phonics teacher - bread	2 15-1	64	3	Phonics revision	1. Listen and say
4.0		(Workbook)	2. Listen and number	65	3	Smart time 3	1. Vocabulary
		Story time	1. Look and listen	66	3		1. Look and listen
20	1	,	1. Listen and read	67	4	•	1. Listen and say
21		Phonics revision	1. Listen and say	68	4		2. Listen and chant
		Smart Time 1	1. Look and listen	69	4	•	
		Phonics food - book	1. Listen and say			(Workbook)	1. Listen, say and
		Phonics food - book	2. Listen and chant				circle
25	2	Phonics food - book		70	4	•	
		(Workbook)	1. Listen, say and circle			(Workbook)	2. Listen and match
26	2	Phonics food - book		71	4	•	
		(Workbook)	2. Listen and number			(Workbook)	3. Listen, say and
27	2	A chant	Vocabulary				complete
28	2	A chant	 Listen and match 	72	4	A chant	Vocabulary
29	2	Smart kids	Vocabulary	73	4	A chant	1. Listen and match
30	2	Smart kids	 Look and listen 	74	4	Smart kids	Vocabulary
31	2	Our world	Vocabulary	75	4	Smart kids	1. Look and listen
32	2	Our world	1. Look and listen	76	4	Our world	Vocabulary
33	2	Let's play	Vocabulary	77	4	Our world	1. Look and listen
34	2	Let's play	1. Look and listen	78	4	Our world (Workbook)	1. Listen and number
35	2	Phonics comp u ter - d u ck	1. Listen and say	79	4	Let's play (Workbook)	1. Listen and match
36	2	Phonics comp u ter - d u ck	2. Listen and chant	80	4	· · ·	1. Listen and say
37	2	Phonics comp u ter - d u ck		81	4	Phonics pl ayground - cl imb	2. Listen and chant
		(Workbook)	1. Listen, say and circle	82	4		
38	2	Phonics comp u ter - d u ck	, 3			(Workbook)	1. Listen, say and circle
		(Workbook)	2. Listen and number	83	4	,	Listeri, sag arra errete
39	2	Story time	1. Look and listen		-	(Workbook)	2. Listen and match
		Project	Listen and read	84	4		_, Lister and mater
		Phonics revision	Listen and say	~	•	(Workbook)	3. Listen, say and
		Smart Time 2	Look and listen			(**************************************	complete
		Phonics Plurals s /s/, s /z/, es /ɪz/	1. Listen and say	85	4	Story time	1. Look and listen
		Phonics Plurals s/s/, s/z/, es/iz/	Listen and chant	86	4	Project	3. Listen and read
		Phonics Plurals s /s/, s /z/, es /ɪz/	2. LISTON WING CHAIRE	87	4	Phonics revision	Listen and read Listen and say
+⊃	٠	(Workbook)	1. Listen, say and circle	88	4	Smart Time 4	Vocabulary
		(VVOINDOON)	r. Listen, sug und circle	89	4		1. Look and listen
				l oa	4	Smart fille 4	i. Look and tisten







Confenies

Student's Book

Track list for Student's CD/CD-ROM

Hello 4	Phonics			
1. Home and family 7	dates - white - rose teacher - bread			
2. Friends 21	food - book computer - duck			
3. Animals 35	Plurals cats - birds - dresses chimp - sheep			
4. My town 49	whale - dolphin playground - climb			
Picture Dictionary				
Workbook				
Workbook Hello74	Phonics			
	Phonics dates - white - rose teacher - bread			
Hello 74	dates - white - rose			
1. Home and family 78	dates - white - rose teacher - bread food - book			
Hello	dates - white - rose teacher - bread food - book computer - duck Plurals cats - birds - dresses			
Hello	dates - white - rose teacher - bread food - book computer - duck Plurals cats - birds - dresses chimp - sheep whale - dolphin playground - climb			

Sm_Cl_3_Contents_Tracks_KSA_edit3 3









Back to school ABCs

ABCDEFG

Get your book and come with me.

HIJKLMN

Take your pencil and your pen.

OPQRSTU

Let's go learn something new.

VWXYZ

Back to school we go again.



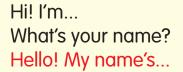


Listen and repeat. Then, talk in pairs.



Hello! I'm Reema.

Hello! My name's Salim. This is Alex.





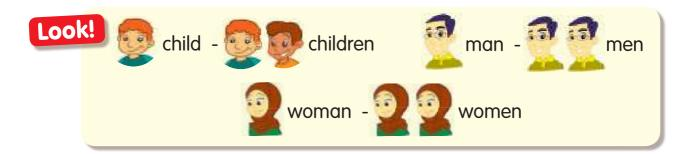




Hi! What's your name?







- 3) Write the plural.
 - 1. book _____
 - 2. child _____
 - 3. dress _____
- 4. man
- 5. woman
- 6. orange

- 4) Write a or an.
 - It's ____ apple.
 - It's ____ ruler.

It's ____ bag.

It's ____ umbrella.

- Listen and circle.
 - a. **9**
- b. **30**
- 50 c 100 80

- d. **18** 8
- e. **2**
- 12 f. 20

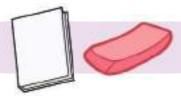




What's that?



Spell 'desk'.







It's a desk.

It's green.

D-E-S-K.




Phonics dates - white - rose











2 Listen and chant.



Dave and Jerome

Dave and Jerome are at home.

Look at Dave. He has got a cake. A big cake with dates.

Look at Jerome.

He has got a rose.

A white rose

on his nose!

Home and family (















kitchen

bathroom

living room



Listen and match. Then say.

















Where's my father? Where's my mother? In the living room, in the living room They are in the living room.

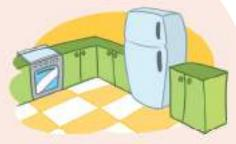
> Where's my grandfather? Where's my grandmother? In the kitchen, in the kitchen They are in the kitchen.

Where's my brother? Where's my brother? In the bathroom, in the bathroom He is in the bathroom.

Where's my sister? Where's my sister? In the bedroom, in the bedroom She is in the bedroom.









Look! Where's my father? He is in the living room.

Where's = Where is



Smart kids



uncle



aunt



cousin



baby



friend








Hello! This is my friend, Alex. Alex, this is my aunt, Fatima, and my uncle, Saud.







Look!

Is she your mother? He isn't my father. She isn't my mother. Yes, she is. No, she isn't.

isn't = is not

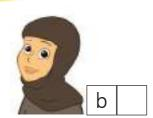
Listen and number (1-4).



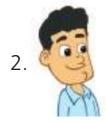


He isn't / She isn't my aunt.

Look, read and circle.



a

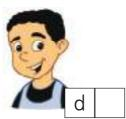


I'm not / He isn't my uncle.





You aren't / It isn't my cousin.



It isn't / They aren't pens.















jigsaw puzzle

board game

computer game

garden

wardrobe



Let's play



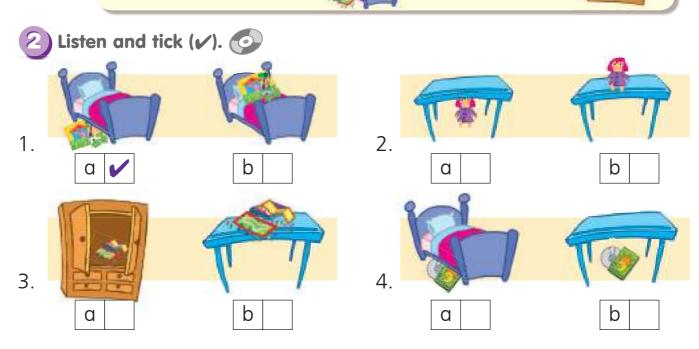
















 The jigsaw puzzle
 The board game is _____ the bed.



on

is _____ the wardrobe.



3. The computer game is _____ the desk.



















bookcase

lamp

sofa

window



Where are the dolls?

They're = They are

They're next to the sofa.



They're between the lamp and the computer.





Look and listen. Then play.





Where are the board games?



They're next to the lamp.

board games

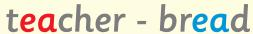
jigsaw puzzles

books

rubbers





Phonics















My teacher

This is my teacher with a hat on his head.
It is red. It is red.

This is my teacher with bread in his bag.
The bag is black.
It is black.

Teacher, teacher Read your book! Teacher, teacher Read your book!




Story time



1) Look and listen. The jigsaw puzzle













2 Read and write T for True or F for False.

1. Picture 1: The jigsaw puzzle is next to the bed.	
---	--

2.	Picture	3: The	girls are	e in the	jigsaw	puzzle.	
		oc	9		1.900.00	0.2200	

3.	Picture	4: A	rabbit is with the girls.	
----	---------	------	---------------------------	--

^{4.} Picture 5: The girl is at home.

Revision 1



1 Look and write.

grandfather aunt cousin grandmother uncle baby

1. <u>aunt</u>



6. _____

5. _____

2. _____

3. _____

2) Listen and number (1-4).











3 Look and write.



1. Where's Ammar? He's in the



bedroom

garden

2. Where's Hasna? She's in the



3. Where's Aisha? She's in the

(Project



1 Listen and read.



My name is Ali and this is my family. In this photo, my father, my mother, my brother and my sister are in the garden. My uncle, Karim, my aunt, Reema and my cousin, Saud, are in the garden, too.

Writing tip

We use **commas (,)**, and **and** to write a list of things in a sentence.

This is my father, my mother, my brother **and** my sister.



Phonics revision













SMaff-Time 1



My favourite room

1 Lo

Look and listen.





This is my living room. It's my favourite room. The sofa is orange. The vase is on the table. The TV is big.

This is my bedroom.
It's my favourite room.
My books and my
board games are in the
bookcase. I have got teddy
bears, cars and planes, too.



Read and write T for True or F for False.



- 1. The sofa is blue.
- 2. The vase is on the table.
- 3. The TV is big.

F	15
1	


- 4. The books and the computer games are in the bookcase.
- 5. He has got cars and planes.



Phonics food - book













Look! Look!

Look! Look!
Food in the room!
Food in the room!
Let's eat! Let's eat!

Oh, no! Oh, no! Food on my book! Food on my book! **50** fifty fifty-one fifty-two fifty-three



54 56 fifty-four fifty-five fifty-six fifty-seven fifty-eight fifty-nine

A chant

60 sixty

100

40

seventy

eighty

ninety

a hundred

bus - buses



1) Listen and match. Then say.



Friends

I have got thirty buses. You have got seventy buses. Together we have got a hundred buses.

Buses, buses, buses For all the boys and all the girls!



30

I have got fifty planes. You have got forty planes.

Together we have got ninety planes. Planes, planes, planes

To share with all our friends!







Look!



I have got a bus.



You have got a jigsaw puzzle.



We have got two planes.



You have got books.



They have got a board game.



Smart kids Lesson Link













parrot lizard frog snake rabbit bird

1 Look and listen.



Have you got a pet lizard?

No. I haven't got a pet lizard.

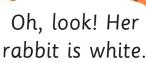


Have you got a pet snake?

No, I haven't.



I have got a pet rabbit!

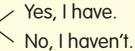








Look! Have you got a frog? <



haven't = have not



His parrot is green.



Her cat is brown.

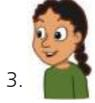


Our fish is yellow.





2.













Look, read and circle.



1. My/Our parrot is red and green.



2. Her/His frog is green.



3. Your/Our lizard is brown.



4. Her/Our fish is yellow.



5. His/Her rabbit is white.

Ask and answer. Then write.



Have you got a parrot?

Yes, I have.



Find so	meone	who	has	got
				_

a parrot _____

a cat

a fish

a rabbit

a bird



Our world







curly hair

straight hair

long hair

short hair





My Friends





This is Jameel. He has got curly hair. His eyes are brown.



This is Henry. He hasn't got long hair. He has got short hair and green eyes.



This is Fatima. She has got long hair. Her eyes are brown



This is Mary. She hasn't got curly hair. She has got straight hair and blue eyes.



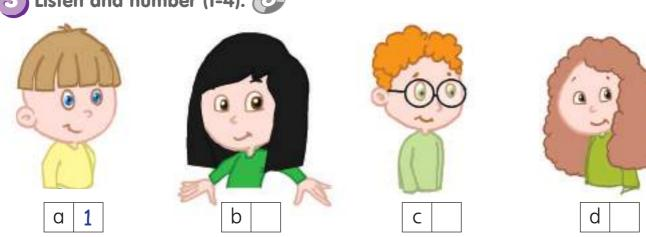
Look!

He has got she hasn't got curly hair. hasn't = has not

2 Look at activity 1 and write.

	Jameel	Henry	Fatima	Mary
hair	curly			
a eyes				

3) Listen and number (1-4).



4 Look at activity 1 and say.





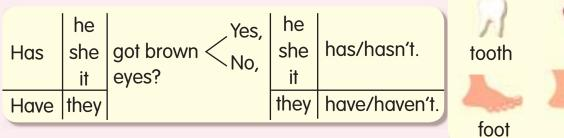






big ears

small ears











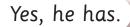









Has he got a big mouth?




Phonics

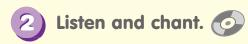


computer - duck












My duck


I have got a duck.
A cute, hungry duck.
Where's my duck?
Is it on the computer?

He has got a duck.
A cute, hungry duck.
Where's his duck?
It's under the jumper.





Lesson Link









2 Read and circle.

1. Picture 1: Has Ali got a pet?

2. Picture 2: Has the cat got big ears?

3. Picture 2: Has the cat got a long tail?

4. Picture 4: Is the parrot yellow?

Yes, he has. / No, he hasn't.

Yes, it has. / No, it hasn't.

Yes, it has. / No, it hasn't.

29

Yes, it is. / No, it isn't.





1) Listen and match.






3. Abdullah

4. Ann



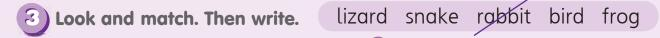




2 Look at activity 1 and complete the sentences.

hasn't got have got has got haven't got

- 1. Ameen _____ curly hair. 5. Ameen and Abdullah
- 2. Abdullah _____ black hair. ____ brown eyes.
- 3. Ann _____ green eyes. 6. Ann and Becky _____
- 4. Becky _____ brown eyes. black hair.











It's a <u>rabbit</u>.



C.

It's a _____.











It's a .



(Project









Writing tip

Adjectives go before nouns.

e.g. He has got **black** hair.

The intensifier **very** is used to modify adjectives.

My rabbit has got very long ears. e.g. He's very tall.



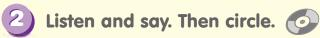
Phonics revision












00



00

32

u

00

U

SMart Time 2



e-friends



Look and listen.





Karim: Hello. I'm Karim. I'm 11

years old.

Mario: Hi! I'm Mario. I'm 12 years

old. I've got curly hair.

My eyes are blue.

Karim: I've got black hair and

brown eyes. What's your

favourite food?

Mario: Pasta. What's your

favourite food?

Karim: Kabsa, It's meat with rice.

What's your favourite toy?

Mario: My plane! It's big!

Karim: I've got a big plane, too!

Read and write T for True or F for False.

- 1. Karim is 12 years old.
- 2. Mario has got curly hair and blue eyes.
- 3. Karim has got green eyes.
- 4. Mario's favourite food is pasta.
- 5. Kabsa is meat with pasta.
- 6. Karim and Mario have got big planes.








Phonics Plurals cats - birds - dresses















Funny animals


Cats with hats
Rabbits with carrots
Foxes with dresses
And hens with shoes.

Cats with hats
Rabbits with carrots
Foxes with dresses
And birds with balloons.





wings leg





A chant





Listen and match. Then say.




Animals everywhere!

Look! A monkey! Its tail is very long Its legs are short Its mouth is big It isn't tall.

Look! Parrots! Their tails are long Their heads are small Their wings are big They aren't black.

Look! Camels! Their humps are big. Their necks are very long. They aren't short. Camels! Camels!





Look!



Its neck is very long.



Their tails are short.



2) Play.



Its tail is very long.



It's a monkey.



Smart kids



Look and listen.





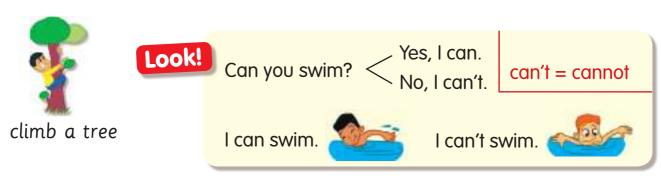


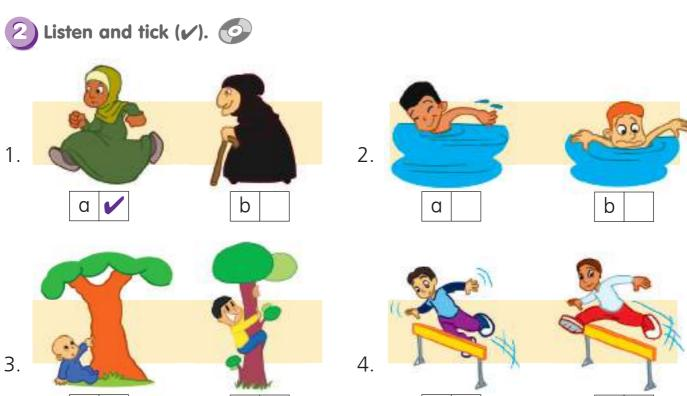





Lesson Link











a

a



Our world









wolf

elephant

penguin

hippo

crocodile



Look and listen.





Wild animals





This is an Arabian wolf. It's not very big. It has got a small head. It can run fast and swim, too.



This is a hippo. It has got a big mouth, but it can't talk.



This is an elephant. It has got big ears. It can run, but it can't climb.



These are penguins. They have got small wings. They can jump, but they can't fly.



Look! It can run. It can't climb.

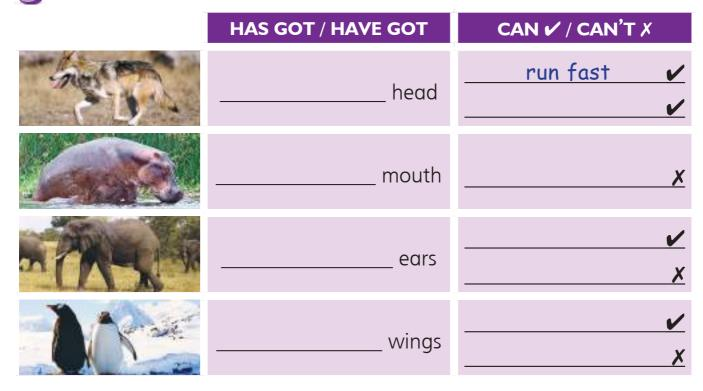


They can jump. They can't fly.

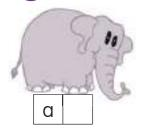


can't = cannot

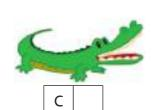
2 Look at activity 1 and complete.

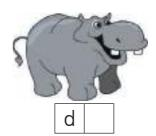


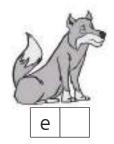












Ask and answer.

It has got small wings. It can jump, but it can't fly.





It's a penguin!





Phonics chimp - sheep













The chimp and the sheep

Look at the chimp.
It has got peaches.
It is on the chair.
And peaches
are everywhere!


Look at the sheep.
They have got shirts.
They are on the chairs.
And shirts are everywhere!




Story time

1 Look and listen.

Can lions run?









2 Read and circle.

1. Picture 1: Can hippos swim?

2. Picture 2: Can a zebra climb a tree?

3. Picture 3: Have lions got long tails?

4. Picture 4: Have lions got small mouths?

Yes, they can. / No, they can't.

Yes, it can. / No, it can't.

Yes, they have. / No, they haven't.

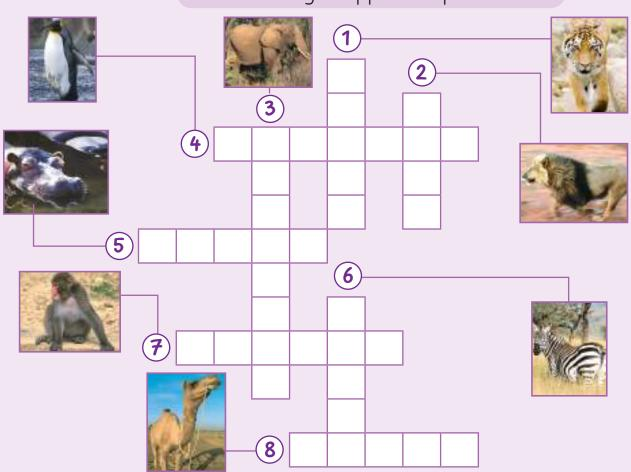
Yes, they have. / No, they haven't.

Revision 3



1 Look and write.

penguin lion tiger camel zebra monkey hippo elephant



2 Look at activity 1 and circle.

1. Can lions run?

2. Can penguins fly?

3. Can elephants jump?

4. Can hippos swim?

5. Can camels talk?

Yes, they can. / No, they can't.

2 Look, complete and answer. sheep

sheep wolves goats



1. How many can you see?



2. _____can you see?




can you see?







My favourite animal



Writing tip

We use **and** to join similar ideas.

It has got a long neck **and** long legs.

We use **but** to join two opposite ideas.


It can run, **but** it can't swim.




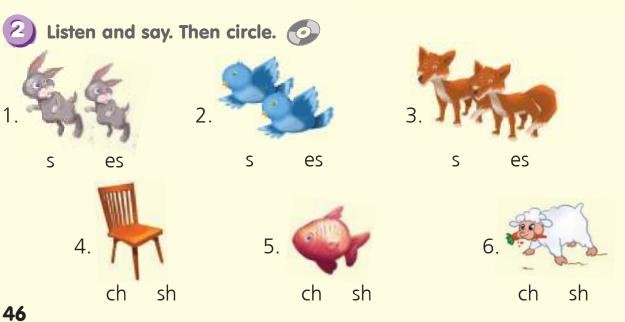
Phonics revision











SMaffe Time 3




Animals











This is an Arabian Babbler.' It is grey, brown and white. It has got a long tail, wings and strong legs. It can fly but it can't talk.



This is a kangaroo. It has got two short legs and two long legs. It has got a long tail, too. It can't fly, but it can jump and swim, too!

Read and circle.

- 1. Has the Arabian Babbler got a long tail?
- 2. Can the Arabian Babbler fly?
- 3. Has the kangaroo got four long legs?
- 4. Has the kangaroo got a short tail?
- 5. Can the kangaroo jump?

Yes, it has. / No, it hasn't.

Yes, it can. / No, it can't.

Yes, it has. / No, it hasn't.

Yes, it has. / No, it hasn't.

Yes, it can. / No, it can't.




Phonics whale - dolphin















The photo

Look at the photo What is this? A white whale on a wheel.

Look at the photo What is this? A white dolphin on a wheel.

And what's that? What's that? Is it an elephant and a cat? No, look! It's an elephant with a big hat.

My fown 4















toy shop

school

restaurant

park





Listen and match. Then say.






This is my town

This is my town. This is my town. HI-HO-A-MERRY-O This is my town!

There is a school. There is a school. HI-HO-A-MERRY-O This is my town!

There is a park. There is a park. HI-HO-A-MERRY-O This is my town!



There are two toy shops.

There are two toy shops. HI-HO-A-MERRY-O This is my town!

There are three restaurants. There are three restaurants. HI-HO-A-MERRY-O

This is my town!





Look! There is a library.

There are three restaurants.



Smart kids










mosque

supermarket police station

playground






Hi, Salim! What's that?

This is my town. Come and see! There's a mosque. Look!

Is there a supermarket in your town?

















Is there a hospital in your town?
Yes, there is. / No, there isn't.

isn't = is not

hospital

farm

? Read, look at activity 1 and write. Yes, there is.

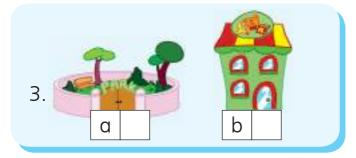
Yes, there is. No, there isn't.

- 1. Is there a supermarket?
- 2. Is there a mosque?
- 3. Is there a hospital?
- 4. Is there a farm?
- 5. Is there a restaurant?

3) Listen and tick (🗸).









A Play. Use the cut-outs on page 129.





Our world













It's raining sunny

cloudy

windy

hot cold

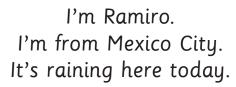


Look and listen.



What's the weather like in your city?

I'm Lee. I'm from Seoul, Korea. It's cold here today.











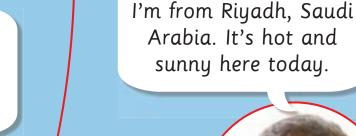




I'm Ameer.



I'm Hassan. I'm from Rabat, Morocco. It's cloudy and windy here today.







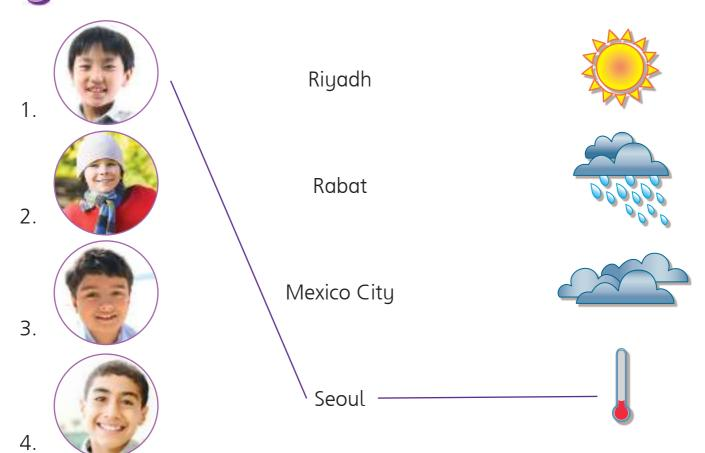




Look! What's the weather like? It's sunny.

What's = What is It's = It is

2 Look at activity 1 and match.



3 Play. Use the cut-outs on page 131.





Lesson Link

Where's the hospital?

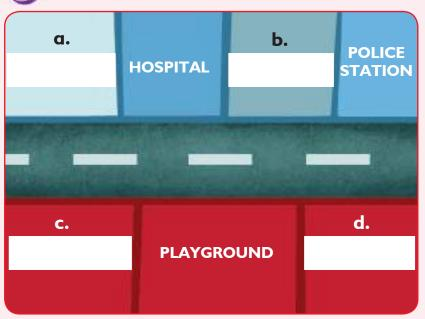
←

It's next to the mosque. — It's opposite the police station. It's between the mosque and the school.

The mosque is next to the hospital.



Read the sentences and name the buildings.



- 1. The toy shop is between the hospital and the police station.
- 2. The mosque is next to the hospital.
- 3. The restaurant is opposite the police station.
- 4. The school is next to the playground and opposite the mosque.





Where's the hospital?

It's between the police station and the restaurant.






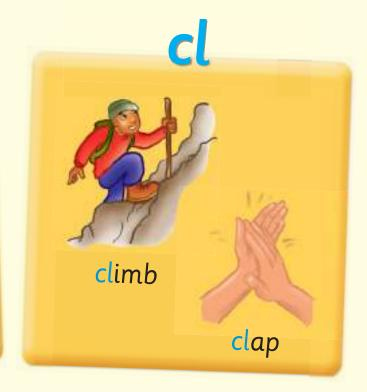


Phonics playground - climb



1 Listen and say.









At the playground

We are at the playground Let's climb a tree! Clap your hands. You and me!

It is cloudy. Look at the plane! We are at the playground. Hurray! Hurray!



4) Story time

1 Look and listen. What's the weather like?











2 Read, look and write T for True or F for False.

			-		
1.	Picture	1:		lt's sunny.	

2. Picture 2: It's raining.

3. Picture 2: There's a playground next to his house.

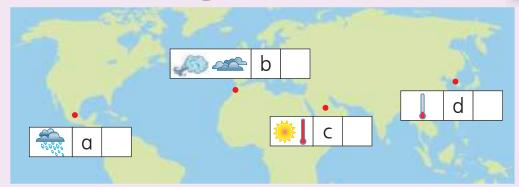
4. Picture 3: It's raining.

5. Picture 4: Jack has got an umbrella.

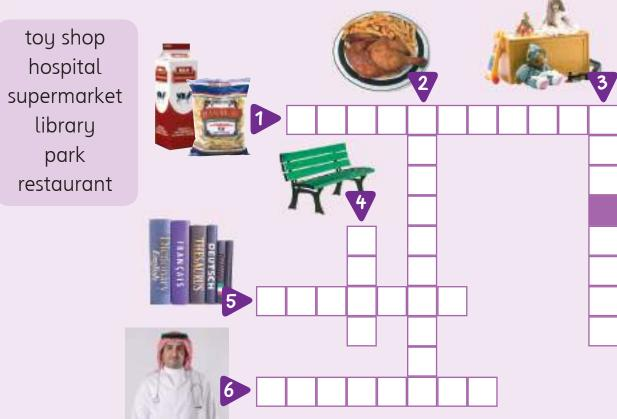




1) Listen and number (1-4).



2 Look and write. Where can you find them?



- 3 Read and complete. There is There are Is there
- 1. _____ a police station opposite the park?
- 2. _____ two restaurants in the town.
- 3. _____ a mosque next to the library.
- 4. _____ a playground in the town?

(Project 4









Lesson Link



2 Ask and answer.

Where's the police station?

It's between the school and the hospital.



3 Listen and read.



My town

In my town, there's a mosque, a supermarket and a playground. The supermarket is opposite the playground. There are three restaurants, too.

Writing tip


- We use **a/an** when we refer to non-specific nouns. e.g. There is **a** mosque in my town. There is **an** apple in my bag.
- We use **the** when we refer to specific nouns. e.g. The school is between **the** library and **the** toy shop.

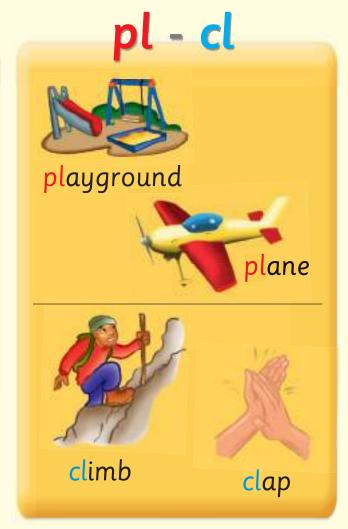


Phonics revision













2.



3.





wh

ph

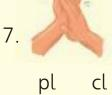
wh





6.





cl



SMaff-Time 4











hotel

rides



Look and listen.

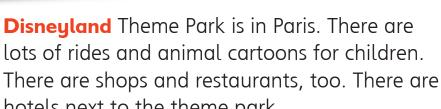








The **Al-Shallal** Theme Park is in Jeddah. There is a big roller coaster, an ice rink and lots of rides. There are restaurants and shops, too.





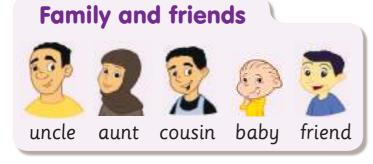


- Read and write T for True or F for False.
- 1. The Al-Shallal Theme Park is in Riyadh.
- 2. There is a roller coaster and an ice rink in the Al-Shallal Theme Park.
- 3. There are lots of rides in Disneyland theme park.
- 4. There are supermarkets next to Disneyland theme park.



Pieture Vietlonary



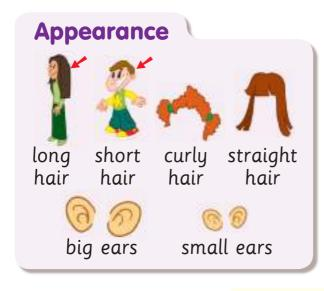






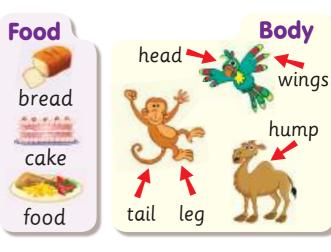






















Grammar Boxes

Hello

Plurals			
-s	-es	-ies	
bag - bag s	dress - dress es	strawberry - strawberr ies	
pen - pen s	fox - fox es		

Irregular Plurals
man - men
woman - women
child - children

A-An

a + consonant sound

an + vowel sound (a, e, i, o, u)

a pencil

an orange



a cat

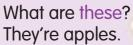
an umbrella



What's this? It's a bag.



What's that? It's a computer. What's = What is It's = It is





What are those? They're rubbers.



They're = They are



apple



apples



Where's my grandfather? He's in the living room.



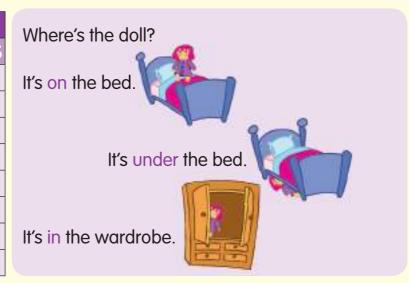
Where's = Where is



The verb to be

Affirmative		Questions	Short answers
FULL FORMS	SHORT FORMS		
l am	ľm	Am I?	Yes, I am. / No, I'm not.
You are	You're	Are you?	Yes, you are. / No, you aren't.
He is	He's	Is he?	Yes, he is. / No, he isn't.
She is	She's	Is she?	Yes, she is. / No, she isn't.
It is	lt's	Is it?	Yes, it is. / No, it isn't.
We are	We're	Are we?	Yes, we are. / No, we aren't.
You are	You're	Are you?	Yes, you are. / No, you aren't.
They are	They're	Are they?	Yes, they are. / No, they aren't.

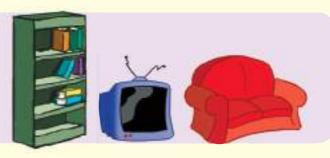
Negative				
FULL FORMS	SHORT FORMS			
I am not	I'm not			
You are not	You aren't			
He is not	He isn't			
She is not	She isn't			
It is not	lt isn't			
We are not	We aren't			
You are not	You aren't			
They are not	They aren't			



Where's the lamp? It's next to the sofa.



Where's the TV? It's between the bookcase and the sofa.









The verb to have

Affirmative		Questions	Short answers
FULL FORMS	SHORT FORMS		
I have got	I've got	Have I got?	Yes, I have. / No, I haven't.
You have got	You've got	Have you got?	Yes, you have. / No, you haven't.
He has got	He's got	Has he got?	Yes, he has. / No, he hasn't.
She has got	She's got	Has she got?	Yes, she has. / No, she hasn't.
It has got	It's got	Has it got?	Yes, it has. / No, it hasn't.
We have got	We've got	Have we got?	Yes, we have. / No, we haven't.
You have got	You've got	Have you got?	Yes, you have. / No, you haven't.
They have got	They've got	Have they got?	Yes, they have. / No, they haven't.

Negative			
FULL FORMS	SHORT FORMS		
I have not got	I haven't got		
You have not got	You haven't got		
He has not got	He hasn't got		
She has not got	She hasn't got		
It has not got	It hasn't got		
We have not got	We haven't got		
You have not got	You haven't got		
They have not got	They haven't got		

Irregular Plurals	
tooth - teeth	
foot - feet	



Possessive Adjectives

My
Your
His
Her
Its
Our
Your
Their

66

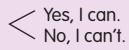
The verb can

Questions	Short answers
Can I run?	Yes, I can. / No, I can't.
Can you run?	Yes, you can. / No, you can't.
Can he run?	Yes, he can. / No, he can't.
Can she run?	Yes, she can. / No, she can't.
Can it run?	Yes, it can. / No, it can't.
Can we run?	Yes, we can. / No, we can't.
Can you run?	Yes, you can. / No, you can't.
Can they run?	Yes, they can. / No, they can't.
	Can I run? Can you run? Can he run? Can she run? Can it run? Can we run? Can you run?



Negative			
FULL FORMS	SHORT FORMS		
I cannot run.	l can't run.		
You cannot run.	You can't run.		
He cannot run.	He can't run.		
She cannot run.	She can't run.		
It cannot run.	It can't run.		
We cannot run.	We can't run.		
You cannot run.	You can't run.		
They cannot run.	They can't run.		

Can you swim?



can't = cannot

It can jump. It can't fly.



Irregular Plurals

sheep - sheep

wolf - wolves

fish - fish

How many birds can you see?

I can see two birds.



One bird.



Two birds.









4 My fown

There is a mosque in my town.

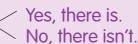


There's = There is

There are two hospitals in my town.



Is there a zoo in your town?





What's the weather like? It's windy and cold.

What's = What is It's = It is

Where's the library?



It's next to the mosque.

It's opposite the supermarket.

It's between the mosque and the toy shop.

The mosque is next to the library.















•



7/5 معارف ومهارات اللغة الإنجليزية للصف الخامس الابتدائي

الحد		الفترة Session			الرمز	
الأدنى	By the end of grade five students will be able to:	الأولى	الثانية	الثالثة		Code
<u> </u>	Recognise short and long vowels: (a, /eɪ/ as in "dates", i, /aɪ/ as in "rice", o, /əu/ as in	1 st	2 nd	3 rd	4 th	
X	"rose", ea, /iː/ as in "teacher", ea, /e/ as in "bread", oo, /uː/ as in "food", oo, /u/ as in	v				1/7/5
A	"book", <i>u</i> , /ju:/ as in "computer", <i>u</i> , / _{\(\Delta\)} / as in "duck").	, v				1///3
	Recognise and differentiate between the endings of plural nouns (/s/ as in "cats", /z/					
X	as in "birds", /ız/ as in "dresses").		٧			2/7/5
	Recognise and produce some English digraphs (ch, /tʃ/ as in "chair", sh, /ʃ/ as in		_,			2/7/5
X	"sheep", ph, /f/ as in "photo", wh, /w/ as in "white").		√			3/7/5
v	Recognise and produce some consonant blends (pl, /p1/ as in "plane", cl, /k1/ as in		V			4/7/5
X	"clap").		v			4/1/3
x	Recognise and produce some English consonant blends (<i>cr</i> , /kr/ as in "crisps", <i>gr</i> ,			v	,	5/7/5
	/gr/ as in "green", fr, /fr/ as in "friend", pr, /pr/ as in "prince" (1), bl, /bl/ as in "black",			(1)	(2)	
	gl, /gl/ as in glass", fl, /fl/as in "fly", sl, /sl/ as in "sleep") (2).			\	(-,	
	Recognise and produce some English consonant blends (<i>br</i> , /br/ as in "brown", <i>dr</i> ,			v	,	
X	/dr/ as in "dress", tr, /tr/ as in "tree", st, /st/ as in "star" (1), sp, /sp/ as in "spoon", sn,			(1)	(2)	6/7/5
	/sn/ as in "snake", sm, /sm/ as in "small", sw, /sw/ as in "swim") (2).				, ,	
X	Ask questions using What, Who, Where.	٧				7/7/5
	Identify irregular plural nouns.	٧	٧			8/7/5
	Use the intensifier <i>very</i> .	٧				9/7/5
X	Introduce people to each other, e.g. This is Abdullah.	٧				10/7/5
X	Identify and talk about people using the verb to be.	٧				11/7/5
X	Identify and talk about toys, games and classroom objects. Identify and talk about rooms/items in a house.	٧				12/7/5
X	Identify and talk about rooms/items in a house.	٧				13/7/5
X	Describe location using prepositions of place (<i>in, on, under, next to, between</i>). Describe physical appearance.	٧				14/7/5
X		٧				15/7/5
X	Express possession using the verb to have and my/your/his/her/our.	٧				16/7/5
	Describe animals using possessive adjectives (its, their). Talk about ability (can/can't).		٧			17/7/5
X	Talk about ability (can/can't).		٧			18/7/5
	Ask about number using How many?.		٧			19/7/5
	Identity and talk about places in a town and their location using there is, there are		٧			20/7/5
X	and next to, opposite, between. Talk about the weather.		V			21/7/5
X	Talk about likes and dislikes.		-	٧		22/7/5
	Talk about food using want and describe different kinds of food and drink using			V		
	adjectives (e.g. hot/cold/sweet/sour/salty).					23/7/5
X	Make suggestions using Let's.			٧		24/7/5
Х	Ask about and tell the time (o'clock only).			٧		25/7/5
	Identify and talk about the days of the week, months and seasons.			٧		26/7/5
X	Ask and respond to simple sentences about everyday activities in the Present			٧	٧	27/7/5
	Simple tense using the first and second person singular.					
X	Greet someone politely at different times of the day, e.g. Good morning/afternoon/evening. Say Goodbye/Good night.			٧		28/7/5
X	Identify and talk about different times of the day (morning, afternoon, evening, night).			٧		29/7/5
X	Identify prepositions of time (in, on, at).			٧	V	30/7/5
1	Ask about activities happening at the moment of speaking using the Present				V	
	Progressive (Affirmative, Negative, Interrogative and short answers).					31/7/5
X	Identify occupations and talk about what someone does using the Present Simple				٧	32/7/5
	(Affirmative, Negative, Interrogative and short answers). Ask and answer about possession using the Possessive Case and whose.					
	· · · · · · · · · · · · · · · · · · ·				٧	33/7/5
	Identify and talk about clothes.			,	√	34/7/5
X	Follow a short simple text while listening to the audio recording.	٧	٧	٧	√	35/7/5







الحد				Sessi	لفترة on	١	الرمز
الأدنى	By the end of grade five students will be able to:		الأولى 1st	الثانية 2 nd	الثالثة 3rd	الرابعة 4th	Code
X	8	Read and count cardinal numbers to 100.	٧				36/7/5
	ding	Read and count ordinal numbers from 1st to 10th.			٧		37/7/5
X	eac	Read and comprehend simple sentences.		٧	٧	٧	38/7/5
X	Read simple short illustrated stories.		٧	٧	٧	٧	39/7/5
X		Spell accurately a small number of high frequency words.					40/7/5
X		Write short simple words/phrases to complete a paragraph.					41/7/5
X		Write short simple sentences to convey basic personal information.			٧	٧	42/7/5
X	8	Apply basic rules of punctuation (e.g. use capital letters, full stops, commas, question marks).			٧		43/7/5
X	Writin	Write short answers to written questions.		٧	٧	٧	44/7/5
	Wr	Use the definite and indefinite article (a/an, the).		٧			45/7/5
X		Refer to people and things using demonstratives (this/that/these/those).					46/7/5
		Link ideas with commas and and.					47/7/5
		Link ideas with but.		٧			48/7/5
		Link ideas with or.			٧		49/7/5







Workbook





Write.

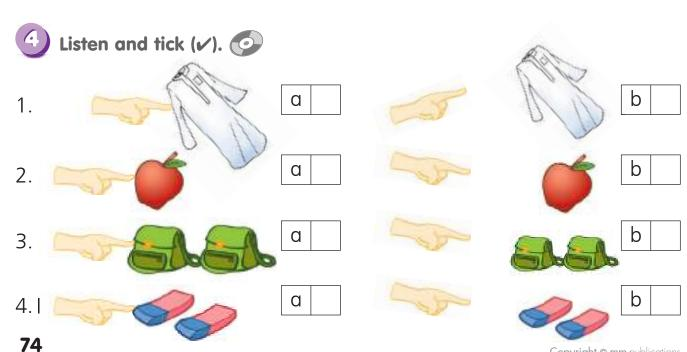
A <u>a</u>	<u>B</u> b	C	D	E	_ f	g
Η	i	_ j	K_	l	_ m	N
0_	_ p	Q_{\perp}	r	S	Τ_	U
V	\//	Y	11	7	r q	

2) Look and write.

1.**13** <u>thirteen</u> 2.**50** _____ 3.**80** _____ 4.**20** _____ 5.**15** _____ 6. **6**

3 Write the plural.

pens 1. pen 4. cat 2. woman _____ 5. man 6. dress 3. child





Name Don't stand up. Class Sit down. Turn around. Look and write. Don't touch your nose. Look, read and circle. I'm / We're boys. They're / We're kites. I'm / They're a girl. It's / He's tall. 6. It's / You're a bag. 7. She's / He's my sister. She's / You're happy. I'm / You're friends. Look, read and circle. Is he tall? Yes, he is. / No, he isn't. 2. Is she sad? Yes, she is. / No, she isn't. 3. Is it a ruler? Yes, it is. / No, it isn't. Are they desks? Yes, they are. / No, they aren't.

Copyright © mm publications



Phonics

dates - white - rose



Listen, say and circle the word that doesn't belong.





2. 3. home dates cake







a



d **76**





е







Name

Class

Listen, say and write the missing letters.



a



 $d _{\underline{}}$ tes



n ___ se



wh ___ te





r ___ se



gr ___ pes



b ___ ke

4) Look and write. Then match the words that rhyme.

rose

date nose white cake kite






date 1. _____



4.






cake



6. ____



3. ___



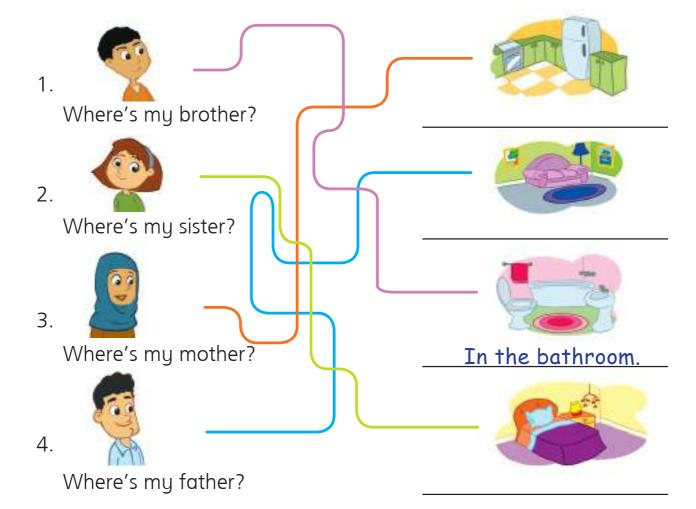
Home and Class A chant

Follow the lines to find the answers. Then write.


In the kitchen. In the bedroom. In the bathroom. In the living room.



Salim



Look at activity 1. Pretend you are Salim and his friend. Ask and answer.

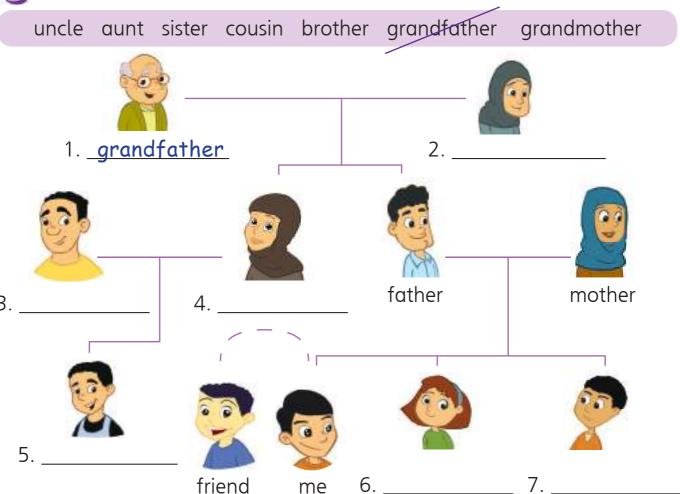




Smart kids




1 Look and write.



2 Look and write.

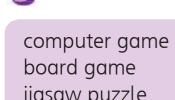
Is she your mother? Yes, he is.
Is he your cousin? She isn't m

Yes, he is.
She isn't my mother.










Look and write.

jigsaw puzzle wardrobe garden









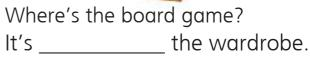


2.



Where's the jigsaw puzzle?

It's <u>in</u> the bag.





4.



Where's the computer game? It's _____ the desk.

Where's the teddy bear? It's _____ the bed.

Copyright © mm publications

1.


Let's play



1 Lo

Look and write.

sofa TV bookcase Lamp



- 1. Where are the board games? They're next to the <u>lamp</u>.
- 2. Where are the jigsaw puzzles? They're on the ______.
- 3. Where are the books? They're in the ______.
- 4. Where are the computer games? They're on the _____



next to between under in



The board game is _____

the wardrobe.



The lamp is

the sofa.

3.

The computer game is

____ the bed.



The window is

the bookcase and the sofa.

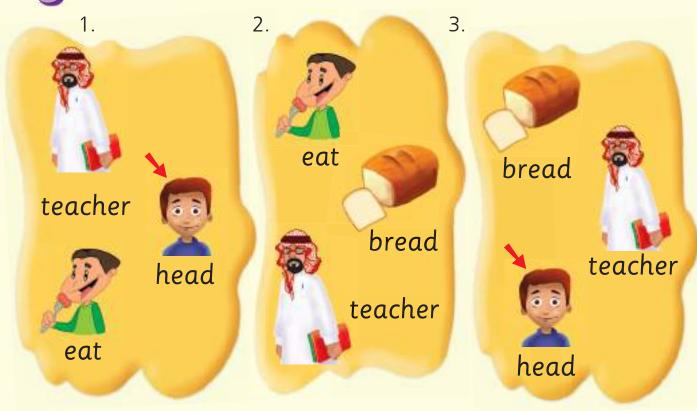


Phonics


teacher - bread









2) Listen and number 1-4.









Copyright © mm publications



Class

3) Find and circle. Then write.

Т	E	А	С	Н	E	R	W
В	F	E	K	J	N	E	ı
W	G	F	M	Н	F	А	K
D	С	В	K	Е	В	Т	S
А	L	А	W	А	D	Q	Х
А	M	G	Н	D	Z	R	٧
Т	В	R	E	А	D	T	Υ





1._____

2.____





3._____ 4.___



teacher head eat bread



1. _____



2. _____



3.



4.



Story time

Name Class

Read the story again in the Student's Book on pages 14-15 and complete.



The jigsaw puzzle is

_____ the bookcase.

The dolls are _____the bed.

The plane is _____the bookcase.

- Read the story again in the Student's Book on pages 14-15 and match.
 - It's next to 1. the bookcase.
- We're in the 2. jigsaw puzzle.
 - No more jigsaw ^{3.} puzzles for me!







3 Do you like the story? Choose and colour.



84





Class



1) Look and complete.

next to on in under next to on between



- 1. The bookcase is <u>next to</u> the bed.
- 2. The TV is _____ the wardrobe.
- 3. The lamp is _____ the wardrobe.
- 4. The sofa is _____ the window and the wardrobe.
- 5. The board games are _____ the bed.
- 6. The computer games are _____ the wardrobe.
- 7. The teddy bears are _____ the sofa.

2) Read and complete.

He isn't She isn't They aren't Is she Is it Is he

- 1. _____ your friend? No, he isn't. He's my cousin.
- 2. _____ your aunt? Yes, she is.
- 3. _____ a jigsaw puzzle? No, it isn't. It's a board game.
- 4. _____ in the garden. She's in the kitchen.
- 5. _____ on the sofa. They are on the table.
- 6. _____ my uncle. He's my father.

3 Read and match.

- 1. Is she your mother?
- 2. Where's the doll?
- 3. Where are the jigsaw puzzles?
- 4. Is he your father?

- a. It's on the sofa.
- b. They're under the table.
- c. No, he isn't. He's my uncle.
- d. Yes, she is.

85







1) Read and add commas (,) and and.



1. This is my uncle ____ my aunt ____ my cousin.



3. I like dates ____ grapes ___ 4. I have got a book bananas ____ oranges.



2. My bike is red _____ blue _____ yellow.



____ a pen.



Draw a picture of your family and write. Look at activity 1 in the Student's Book, p. 17.



My name is _____ and this is my family. In this photo my _____, my _____

____are in

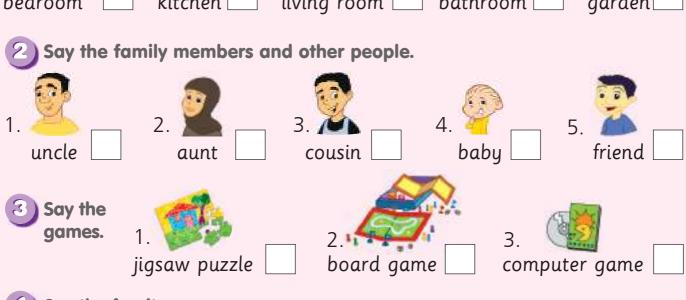
the garden.

86

(Now I can

1) Say the parts of the house.









Say.



Where is my father?
In the living room.





No. She isn't my mother.

Where are the jigsaw puzzles?

Look, your

mother!



They're next to the TV.



Phonics


food - book



1 Listen, say and circle the word that doesn't belong.



room




book




(

2.



food



2) Listen and number 1-4.



а

88







d

Copyright @ mm publications

C

(

Name

Class

3) Find and circle. Then write.

0	0	D	В	W
С	I	Е	0	Y
J	L	F	0	K
K	0	Z	K	0
0	0	M	N	0
L	K	Q	U	T
0	0	T	L	А
	C J K O L	C I J L K O O O L K	C I E J L F K O Z O O M L K Q	C I E O J L F O K O Z K O O M N L K Q U




1._____




2._____

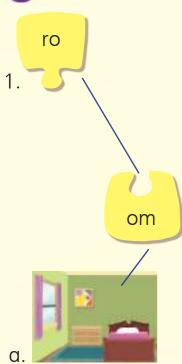


3._____



4._____





bo 2.

loo 3. fo 4.

od













A chant



- 1. I have got **52** jigsaw puzzles. <u>fifty-two</u>
- 2. We have got **64** books. _____
- 3. They have got **93** books.

- 4. You have got **77** teddy bears.
- 5. They have got **89** board games. _____
- 6. We have got **100** buses.

Look and write.



I've got You've got We've got You've got They've got

___ planes. You've got



_ dolls.



a jigsaw puzzle.



buses.

3.

5.



a book.

90

4.

2.



1 Look and write.

bird lizard frog snake rabbit







2.

Read and circle.

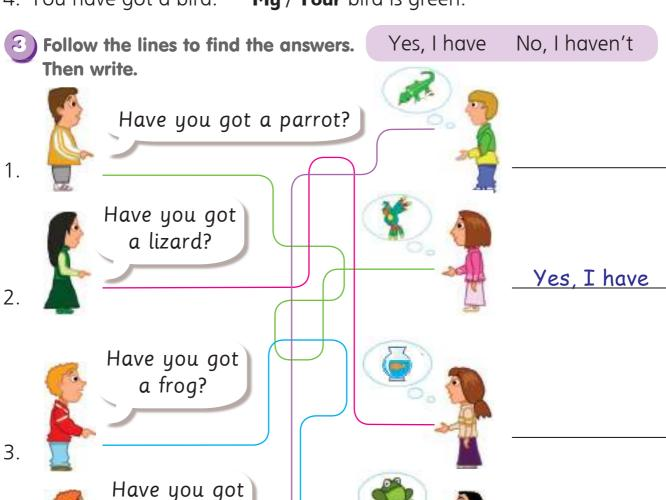
1. Helen has got a cat.

Her / Your cat is orange.

2. I have got a fish. **His / My** fish is yellow.

3. Tom has got a frog. **His / Your** frog is brown.

4. You have got a bird. **My / Your** bird is green.



Copyright @ mm publications

a rabbit?

4.



Look and circle.



She has got /(hasn't got) curly hair.

2. He has got / hasn't got black hair.





He has got / hasn't got short hair.

4. She has got / hasn't got straight hair.



2 Look and match.

- blue eyes and curly hair.
- 1. He has got 2. She has got green eyes and long, straight hair.
 - brown eyes and short, straight hair.
- 3. He has got 4. She has got brown eyes and long, curly hair.









Read and complete. have got haven't got has got hasn't got

1. Hassan _____ curly hair. He has got straight hair.

2. Fatima ______ brown hair. She hasn't got black hair.

3. John and Bob _____ a pet parrot. It's green and yellow.

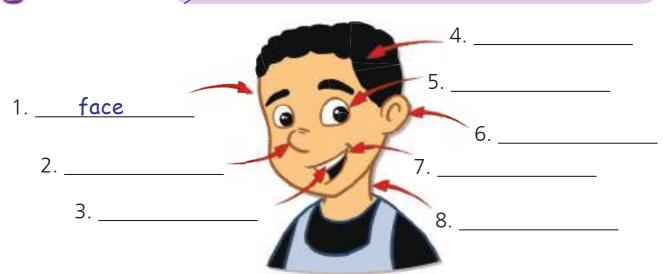
4. I _____ a pet cat. I have got a pet rabbit.

5. You _____ short hair. You have got long hair.


6. We _____ two pens. They are red.

92

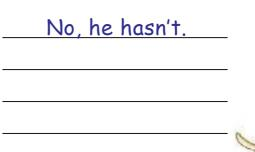
1) Look and write. face eye neck mouth teeth ear nose hair



2) Look and write. Yes, he has. No, he hasn't.



- 1. Has Jim got blue eyes?
- 2. Has Tom got curly hair?
- 3. Has Jim got brown hair?
- 4. Has Tom got a pet cat?
- 5. Has Jim got a pet lizard?
- 6. Has Jim got curly hair?





Tom

Read and complete.

Has he Have you Has she Has it Have they

- 1. Have you got curly hair? No, I haven't.
- 2. _____ got blue bikes? Yes, they have.
- 3. _____ got a pet fish? Yes, he has.
- 4. _____ got long ears? No, it hasn't.
- 5. _____ got straight hair? No, she hasn't.

Copyright © mm publications




(

Phonics computer - duck



Listen, say and circle the word that doesn't belong.



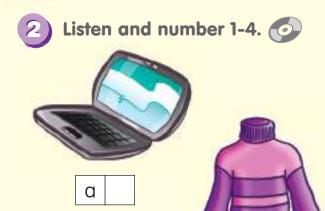


94

(

2. 3. duck computer jumper





b



d

Copyright @ mm publications

C

Name

Class

3 Look and write. Then match the words with the same sound.



1.



3. _____

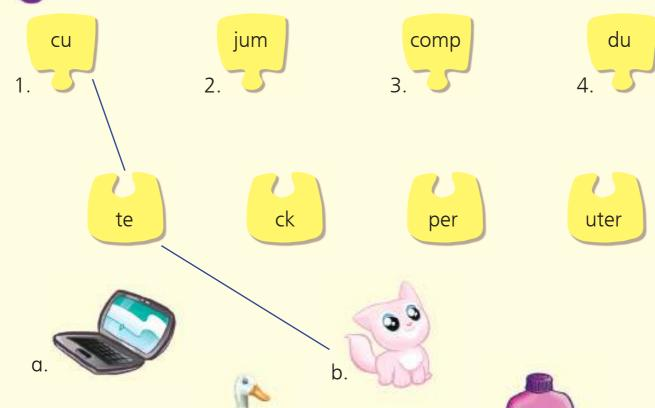


2. _____



4. _____

4 Look and match.



Copyright © mm publications



Story time

Name Class

Read the story again in the Student's Book on pages 28-29 and match.


Ali, have you got a pet to show us?

3.

My parrot is green.

This is my pet cat, Lizzy.

2.







Read the story again in the Student's Book on pages 28-29 and write.

has got hasn't got

- 1. Ali _____ a pet cat.
- 2. Lizzy _____ a short tail.
- 3. Lizzy ______ long legs.
- 4. Lizzy _____ small ears.



3) Do you like the story? Choose and colour.







96



d.

Look and circle.





You have got long / short hair.

b.



They have got straight / curly hair.

Ammar



I have got long / short hair.



We have got straight / curly hair.

Look and write.

He has got He hasn't got

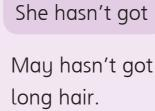
Ammar has got short hair.



curly hair. straight hair. brown eyes.

blue eyes. a pet parrot.

She has got



M	la	y



 straight hair.
curly hair.
 green eyes.
brown eyes.
a pet froa.

4)	Answer	about	yourself.
----	--------	-------	-----------

Have you got curly hair? Have you got brown eyes? Have you got short hair? Have you got a pet?

Yes,	I have.

No, I haven't.

Copyright © mm publications

1/9/2015 3:51:14 PM

English Art

Look, choose and complete.







He has got _____ hair. It has got very ____ ears. He hasn't got _____ eyes. It has got _____ eyes.

Draw or stick a photo of your best friend. Then write. Look at activity 1 in the Student's Book, p. 31.

MY FRIEND

This is my friend,

He/She is _____

He/She has got _____ _____ hair.

His/Her eyes are ______.

His/Her favourite food is

Name (Now I can Class 1 Say the numbers. 51 52 53 **55** fifty-two fifty-one fifty-three fifty-four fifty-five 56 58 **59** fifty-nine fifty-six fifty-seven fifty-eight Say the pets. bird lizard parrot rabbit frog snake Say. long hair short hair face straight hair curly hair ear teeth eyes nose mouth) Say.



Have you got a pet lizard?

No, I haven't. I have got a pet rabbit.



She has got big teeth.



Has she got short hair? No, she hasn't. She has got long hair.



They have got long ears.



Phonics Plurals cats - birds - dresses

1 Listen, say and circle the word that doesn't belong.







2 Listen and number 1-6.



а



100



b



е



C



f



Name

Class








1. eggs



books 2.



birds 4.





peaches 3.



buses 6.









D	R	Е	S	S	Е	S	R
F	В	С	F	Е	J	Р	А
0	1	K	Р	L	Q	٧	В
X	R	H	Е	N	S	X	В
Е	D	Ν	Н	U	Т	Z	١
S	S	G	R	S	W	Υ	Т
C	Α	Т	S	M	А	Т	S

es

hens

(

S



es

cats

S

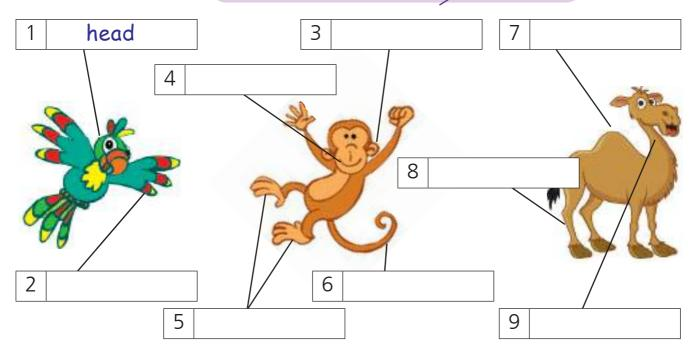


3) Animals Name Class

A chant

Look and write.

wing mouth hump feet leg tail neck head ear



Look and write.

lts Their

Its tail is long.



____ mouth is very big.

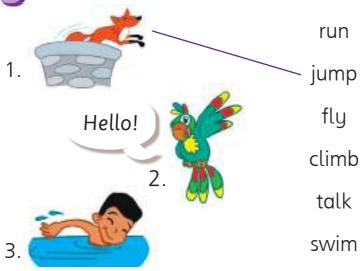



_____ legs are short.



102


1 Look and match.





2 Look and write.

can can't



3 Write two things you can do and two things you can't do.

1. I can ______. 3. I can't _____.

2. . 4.

Our world

Name Class

Look and match.

1. Its ears are small. Its mouth is big, but it can't talk.



2. Its ears are big. It can run, but it can't jump.





- 3. Its wings are small. It can swim, but it can't fly.
- d.
- 4. Its head is small. Its tail is long. It can run and swim, too.





can fly lt ____



He



lt



She _





You

Copyright @ mm publications

1.

Class

Let's play



1

Write the words.

1.a. _____

b._____

2.a. _____

b. _____

3.a. _____

b. **M**

4.a.

b. ___

2

Look and write. Then colour.



- 4. How many monkeys can you see?
- 2. How many zebras can you see?
- 5. How many goats can you see?
- 3. How many lions can you see?
- 6. How many camels can you see?

Copyright © mm publications





Phonics chimp - sheep



Listen, say and circle the word that doesn't belong.





2. chimp shirt peach




Listen and number 1-6.
















C





Copyright @ mm publications

Class

3 Listen, say and complete the missing letters.







1. ____ irt



2. ____ imp



3. pea ____



4. ____ air

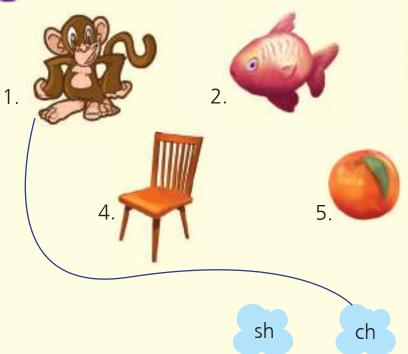


5. ____ eep



6. ____ oes





1.	C	him	מו
			•



6.

2. _____

4.

J. _____

6. _____**107**





Read the story again in the Student's Book on pages 42-43 and circle.



1. Camels can / can't swim.



2. Zebras can / can't climb.



3. Their tails / heads are long. 4. Lions can / can't run.



2 Do you like the story? Choose and colour.














He You They

can can't

swim talk run jump



1. They can't talk.







3.



their

our

3) Read and complete. its my your his her





3. These parrots can talk. _____ wings are green.



5. My best friend is Fatima. _____ favourite food is rice.

6. **Hasna:** What's _____ name? **Lamya:** My name is Lamya.

7. These aren't your bags. They are _____ bags.

109

Proj	ect	3
PIU	CLI	J



Look and listen. Then write the animal and say.

Can it fly?





- 1. Penguins can jump, _____ they can't fly.
- 2. Camels can run, _____ they can't swim.
- 3. Wolves can run they can swim.
- 4. Monkeys have got long tails _____ small ears.

What can this animal do? Can it fly? Can it swim? Can it talk? Can it run? Now let's play and have some fun. Well, it can't swim and it can't run, but it can fly

> and it can talk. What is it? What is it?

That's easy! It's a ___

3	Draw or stick a	photo of your favourite	animal Then write.
		I in the Student's Book.	

My favourite animal is the _	
	It has got
lt can	

, but it can't

110





Phonics whale - dolphin

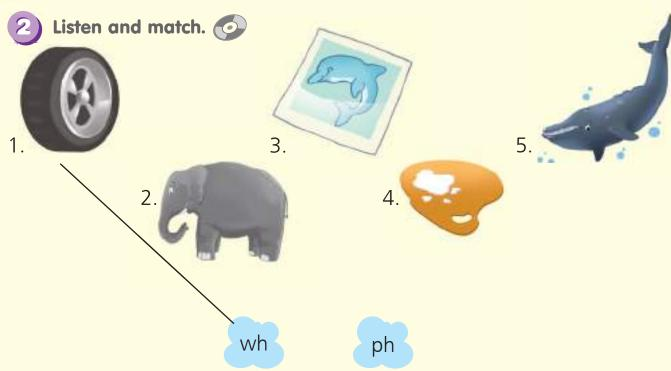


1) Listen, say and circle the word that doesn't belong.



photo whale dolphin





Name

Class

3) Listen, say and complete the missing letters.



2. ele ____ ant



3. ____ ite



1. ____ ale


4. ____ oto



5. ____ eel



6. dol ____ in



Copyright © mm publications



4 My fown Name Class

A chant



1. yto hpos



There is a <u>toy shop</u> in my town.

2. osolchs



There are two _____ in my town.

3. alribyr



There is a _____in my town.

4. atrserutsan



There are three _____in my town.

5. krpa



There is a _____in my town.

2 Read and write. There is There are

1. <u>There is</u> a toy shop in my town.

2. _____ two schools in my town.

3. _____ five restaurants in my town.

4. _____ a library in my town.

5. _____ three parks in my town.

114

Look and write.












3.

Look and write. Yes, there is

No, there isn't



- 1. Is there a supermarket in the town?
- 2. Is there a playground in the town?
- 3. Is there a police station in the town?
- 4. Is there a toy shop in the town?
- 5. Is there a hospital in the town?
- 6. Is there a library in the town?

yes	, there is	
	•	

_				

Copyright @ mm publications



Listen and number (1-4). Then write.











windy hot raining sunny cold cloudy

a. It's ______ b. It's _____. c. It's _____. d. It's _____

and _____.

and _____.

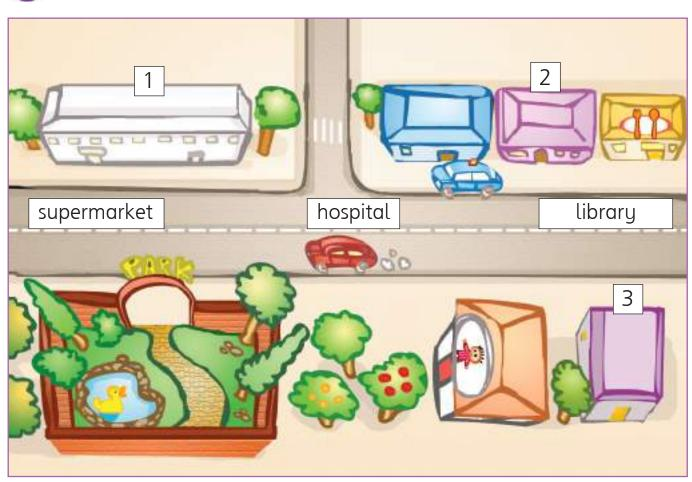
Draw and write.



116

Listen and match.





2) Look at activity 1 and write.

opposite between next to



- 1. The hospital is _____ the park.
- 2. The library is _____ the police station and the restaurant.
- 3. The restaurant is ______ the supermarket.
- 4. The supermarket is ______ the toy shop.
- 5. The police station is ______ the library.

Copyright © mm publications





Phonics playground - climb



Listen, say and circle the word that doesn't belong.





2. playground clap plane









cl

pl

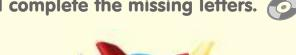
118




Name

Class

3) Listen, say and complete the missing letters.







2. ____ ane



3. ____ imb



4. ____ ayground



5. ____ oudy



4 Look and match.



clou 2.

3.

cli

pl 4.






ane













Story time

Name
Class

Read the story again in the Student's Book on pages 56-57 and complete.

	raining	next to	park	weather	
1. W	'hat's the _			like?	
2. W	/e can't go	to the par	k. It's		
3. Tł	nere's a to	y shop			_ my house.
4. It'	s sunny. V	Ve can go t	to the		and play.

Read the story again in the Student's Book on pages 56-57 and match.

What's the weather like? Can we go to the park?

1.

2.

No, it's raining here. But there's a toy shop next to my house. We can go there!



Do you like the story? Choose and colour.







1 Look and write.



toy shop school toy shop police station library playground

Look at this town.

Look at this town.

There is a hospital.

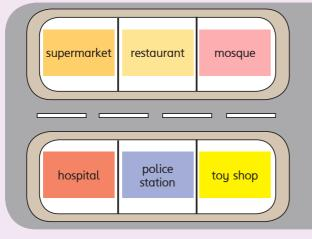
There is a mosque.

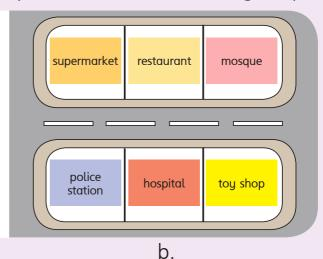
There is a park.

There are three restaurants.

2) Read and circle.

The supermarket is next to the restaurant. The mosque is opposite the toy shop. The hospital is between the police station and the toy shop.





a.

- Read and write. Yes, there is No, there isn't
- 1. Is there a hospital in your town? _____
- 2. Is there a park in your town? _____
- 3. Is there a library in your town? _____

121



Read and complete with a, an or the.




2. I've got _____ orange and _____ banana in my bag.

3. There is _____ restaurant in my town. ____ restaurant is between ____ library and ____ park.





Draw your town/city. Then write. Look at activity 3 in the Student's Book, p. 59.



and a ______.
The ______ is ______

_____. There

_____, too.

•

Name (Now I can Class Say the places. 3. toy shop mosque restaurant school park police station SUPERMARKET hospital supermarket farm 8. library playground Say the weather. cloudy windy It's raining hot cold sunny Say. What's the There are two weather like? schools in my 1. 2. It's raining. town. library SUPERMARKET 3. park 4. Is there a supermarket Where's the park? in your town? It's opposite the library. Yes, there is.

Copyright @ mm publications










124
















Out-outs




Let's play









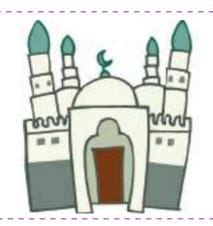
Copyright © mm publications







Smart kids

















Copyright © mm publications

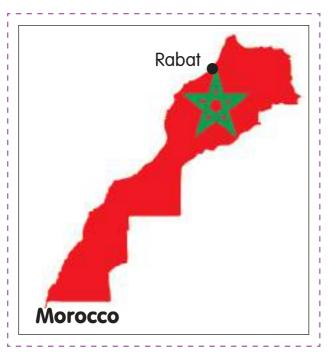


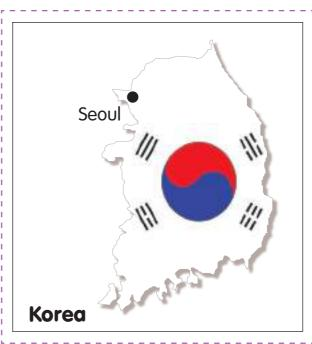


Our world






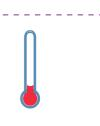












Copyright © mm publications

















